

GCSE Mathematics Specimen Papers and Mark Schemes

For first teaching from September 2010

For first examination in Summer 2011 For first award in Summer 2012

Subject Code: 2210

mathe matics

Foreword

The awarding bodies have prepared new specifications to comply with revised GCSE criteria. The specimen examination papers accompanying new specifications are provided to give centres guidance on the structure and character of the planned examinations in advance of the first examination. It is intended that the specimen papers and mark schemes contained in this booklet will help teachers and students to understand, as fully as possible, the markers' expectations of candidates' responses to the types of questions set at GCSE level. These specimen papers and mark schemes should be used in conjunction with CCEA's GCSE Mathematics specification.

GCSE Mathematics Specimen Papers and Mark Schemes

Contents

Specimen Papers	1
Unit T1 Mathematics (Foundation Tier)	3
Unit T2 Mathematics (Foundation Tier)	23
Unit T3 Mathematics (Higher Tier)	43
Unit T4 Mathematics (Higher Tier)	63
Unit T5 Mathematics (Foundation Tier) Paper 1	83
Unit T5 Mathematics (Foundation Tier) Paper 2	93
Unit T6 Mathematics (Higher Tier) Paper 1	107
Unit T6 Mathematics (Higher Tier) Paper 2	121
Mark Schemes	133
General Marking Instructions	135
Unit T1 Mathematics (Foundation Tier)	137
Unit T2 Mathematics (Foundation Tier)	143
Unit T3 Mathematics (Higher Tier)	149
Unit T4 Mathematics (Higher Tier)	157
Unit T5 Mathematics (Foundation Tier) Paper 1	163
Unit T5 Mathematics (Foundation Tier) Paper 2	167
Unit T6 Mathematics (Higher Tier) Paper 1	171
Unit T6 Mathematics (Higher Tier) Paper 2	175

Subject Code	2210
QAN	500/7925/6
A CCEA Publi	cation © 2010

You may download further copies of this publication from <u>www.ccea.org.uk</u>

SPECIMEN PAPERS DIVIDER PAPER FRONT

SPECIMEN PAPERS DIVIDER PAPER BACK



General Certificate of Secondary Education 2011

Mathematics



Unit T1 (**With calculator**) Foundation Tier

[CODE]

SPECIMEN EXAMINATION PAPER

TIME

1 hour 30 minutes

INSTRUCTIONS TO CANDIDATES

Write your Centre Number and Candidate Number in the spaces provided at the top of this page.

Write your answers in the spaces provided in this question paper.

Answer all twenty five questions.

Any working should be clearly shown in the spaces provided since marks may be awarded for partially correct solutions.

You **may** use a calculator for this paper.

INFORMATION FOR CANDIDATES

The total mark for this paper is 100.

Figures in brackets printed down the right-hand side of pages indicate the marks awarded to each question or part question.

Functional elements will be assessed in this paper.

Quality of written communication will be assessed in **questions 6** and **23**.

You should have a calculator, ruler, compasses and a protractor.

The formula sheet is overleaf.

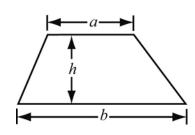
Centre Number				
71				

Candidate Number

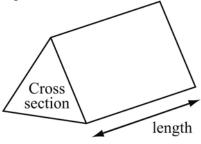
For Examiner's use only				
Question Number	Marks			
1				
2				
3				
2 3 4 5				
6 7				
8				
9				
10				
11				
12				
13				
14				
15				
16				
17				
18				
19				
20				
21				
22				
23				
24				
25				
Total Marks				

Foundation Tier Formulae Sheet

Area of trapezium $=\frac{1}{2}(a+b)h$



Volume of prism = area of cross section \times length



Answer all questions

1	(a)	Write 80% as a decimal		
		Answer		[1]
	(b)) Write 0.35 as a percentage		
		Answer	%	[1]
	(c)	Write 48 million in figures		
		Answer		[1]
	(d)) 5729 people attended a football match.		
		Write the number 5729 to		
		(i) the nearest 10		
		Answe	r	[1]
		(ii) the nearest 100		
		Answe	r	[1]
2	(a)) Find the next 2 terms in the sequence and explain the rule you us	ed:	
		6, 11, 16, 21,,		
		Rule	_	[3]
	(b)) Find the next term in the sequence		
		0.2, 0.4, 0.8, 1.6,		[1]

3 The diagram shows a tiled patio in the shape of a rectangle 3 by 16, covered with 48 square tiles.

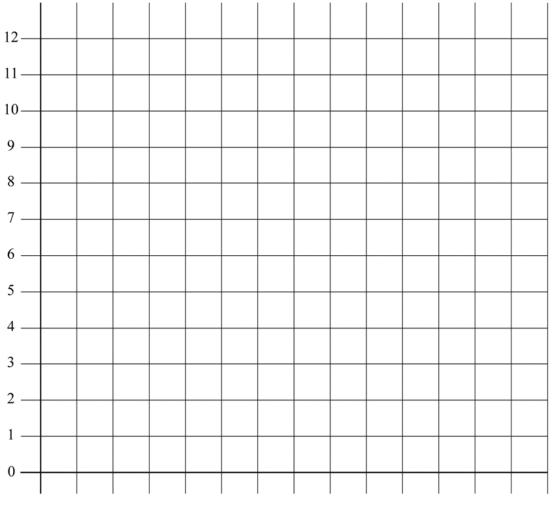
Write down the length and width of 2 other possible rectangles which can be covered with 48 of these square tiles.

Answer	by	[1]
	by	[1]

4 Michael recorded the colours of cars in the school car park in a tally chart.

Colour	Tally	Frequency
Red	1111	4
Blue	П	2
Yellow		
Black	+++	
White	++++	
Silver		
Green		

- (a) Complete the frequency column. [1]
- (b) On the grid opposite, draw a frequency diagram to show this information. [3]

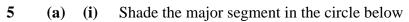


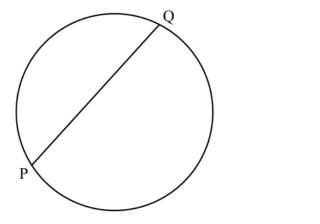
(c) What is the most popular colour of car in the car park?

Answer_____ [1]

(d) Using the frequency table, write down the fraction of the total cars which are yellow.

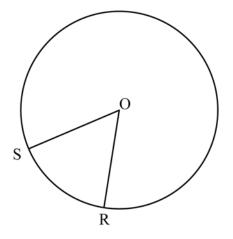
Answer_____ [1]





[1]

- (ii) PQ is called a _____ of the circle. [1]
- (b) (i) Shade the minor sector in the circle below.





(ii) OS is called a _____ of the circle. [1]

6 The table below shows the percentage of pupils at a High School who obtained a grade C or better in GCSE Mathematics during the past five years.

Year	2004	2005	2006	2007	2008
% of pupils	75	78	82	84	90

(a) Which year showed the smallest improvement?

Answer_____ [1]

(b) Your quality of written communication will be assessed in this question

The school wants to show this information using a statistical diagram. Which type of diagram would you use?

[1]
[2]

7 Here is a list of numbers

25 27 32 35 8 21 9

- (a) From the list write down those numbers which are
 - (i) multiples of 5

Answer_____ [1]

(ii) factors of 54

Answer_____ [1]

(b)	From the list of numbers
------------	--------------------------

(i) calculate the mean

 Answer______ [2]

 (ii) find the median

 Answer______ [2]

8 In a mid season sale a clothing shop has 20% off all its items.

Clare bought a dress which originally cost £50 and a hat which originally cost £25

(a) How much did she save in the sale?

Answer £_____ [2]

(b) What was her total bill?

Answer £_____ [1]

9 Simplify

5p - 2r - 3p + 5r

Answer____ [2]

10 (a) Jo bought 6 roses at 67p each. What change did she get from a £5 note?

Answer £_____ [2]

(b) Five kilograms of potatoes and two kilograms of onions cost £4.10 in total. The potatoes cost 62p per kilogram. How much would it cost in total to buy one kilogram of potatoes and one kilogram of onions?

Answer £_____ [4]

11 The brick shown below is in the form of a cuboid, measuring 6.4 metres by 3.2 metres by 2.6 metres.

Calculate the volume of the brick.

Answer_____ [3]

12 Calculate

- (a) the square root of 1.44 Answer_____ [1] (b) the cube of 2.8 Answer_____ [1] (c) $2.3^2 + \sqrt{1.69}$ Answer_____ [1] (d) $\frac{3}{5}$ of 125 Answer_____ [2] (e) $5.6^2 - 3.4$ Answer_____ [2]
- 13 The table below gives the maximum and minimum temperatures of six different cities in Europe in March.

City	Minimum	Maximum
Belfast	2° C	10° C
Dublin	-1° C	9° C
London	4° C	16° C
Edinburgh	0° C	11° C
Barcelona	10° C	19° C
Paris	8° C	20° C

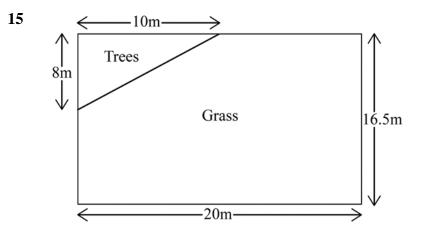
(a) Which **minimum** temperature was the lowest?

Answer_____° C [1]

(b) In two of these cities the temperatures had increased from minimum to maximum by 12° C. Write down the names of these two cities.

14

Answer_____ and _____ [2] (c) What is the difference in **minimum** temperature between Dublin and Paris? Answer_____° C [1] **Results of a Year 12 Physics test** 2 8 7 6 5 4 Key 5 4 means 54% (a) How many pupils sat the Physics test? Answer_____ [1] (b) What is the modal percentage mark? Answer_____% [1] (c) What is the range of percentage marks? Answer_____% [1]



The diagram shows the plan for a rectangular garden.

Calculate

(a) the area of the garden

Answer____m² [2]

(b) the area of the plot for the trees

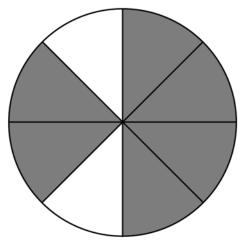
Answer_____m² [2]

A border needs to be dug around the perimeter of the garden.

(c) Calculate the perimeter of the garden.

Answer_____m [2]

16 The diagram shows a pizza which has been divided into 8 equal parts.



The shaded parts are eaten.

(a) Write down, as a fraction in its lowest terms, the fraction that is eaten.

Answer_____ [2]

(b) What percentage is left uneaten?

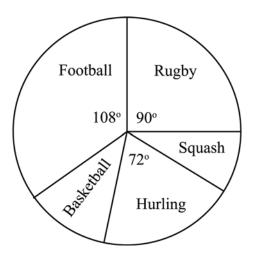
Answer_____% [1]

17 Which fractions from the list given below are **not** equivalent to $\frac{2}{3}$?

 $\frac{8}{12}, \ \frac{10}{15}, \ \frac{16}{28}, \ \frac{4}{6}, \ \frac{12}{16}$

Answer_____ [2]

18 In a survey 300 men were asked which sport they liked best. The pie-chart below shows the results.



(a) Measure the angle which represents Basketball.

Answer_____° [1]

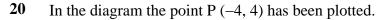
(b) What fraction of men chose Rugby as their favourite sport?

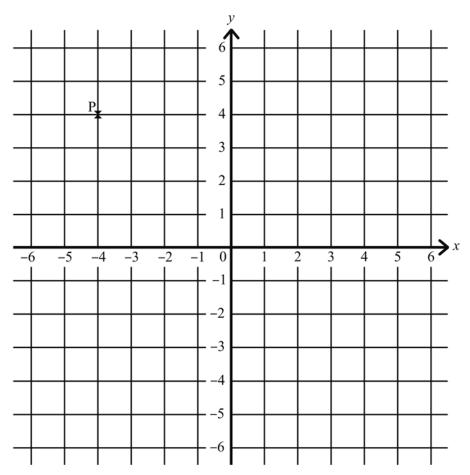
Answer_____ [1]

(c) How many men chose Hurling as their favourite sport?

Answer____ [2]

19 (a) Expand 3(x + 1) Answer_____ [2] (b) Solve 2y + 3 = 19 Answer_____ [2]



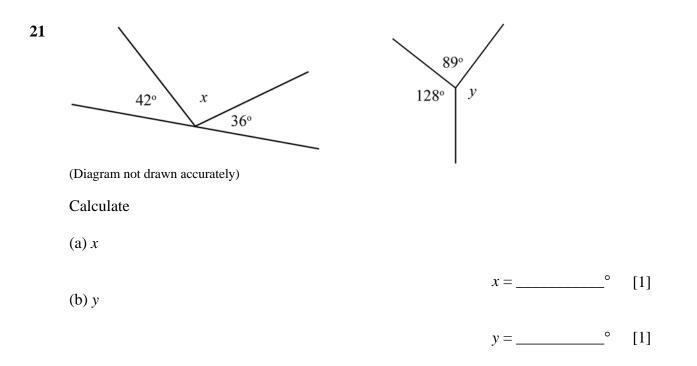


(a) Plot the following points on the diagram, labelling clearly

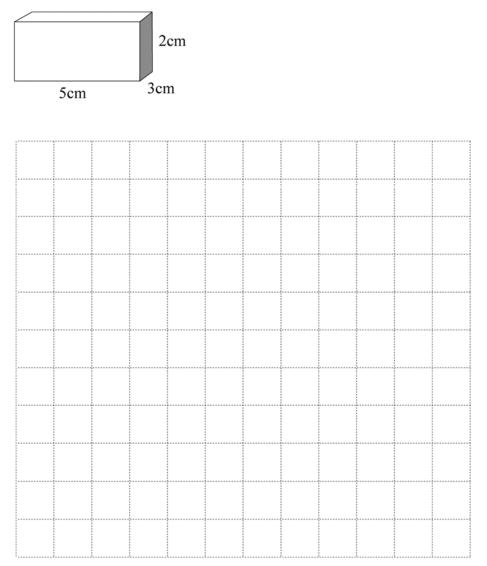
Q(-2, -3), R(5, -3) and S(3, 4) [3]

(b) Join up the points in order and name the quadrilateral formed.

Answer_____ [1]



22 Draw the net of the matchbox tray (no lid) shown in the diagram, which has base 5cm by 3cm and height 2cm, on the square grid provided.



[4]

Answer £_____

23 Your quality of written communication will be assessed in this question

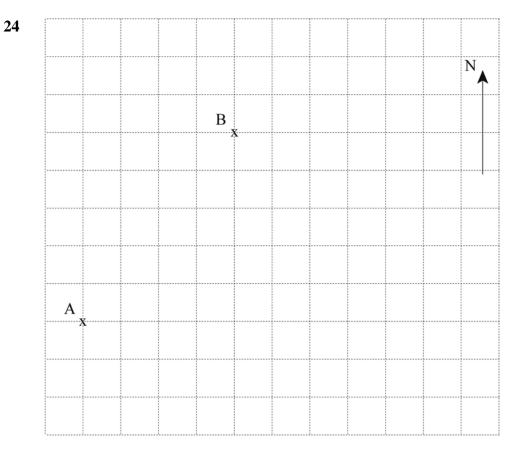
Fred has just won £900.

He has promised $\frac{1}{5}$ of it to his daughter, Kathy and $\frac{1}{4}$ of it to his son, James.

How much will he have left after he gives Kathy and James their shares?

Show clearly each step of your working out.

19



The positions of two towns A and B are shown on the grid.

(a) A third town C is 3km east and 2km north of A.

Using a scale of 1 cm = 0.5 km, show the position of C. [2]

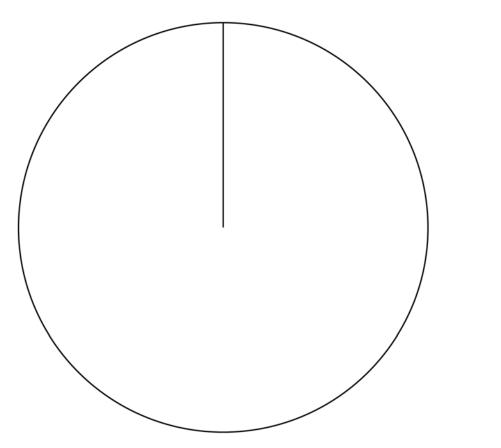
(**b**) How far is C from A?

Answer____km [3]

25 The following information shows how Sinead spends her time on a Saturday.

Activity	Cleaning	Watching TV	Shopping	Using the Internet	Exercising	Sleeping
Number of hours	2	5	4	3	2	8

Draw a pie chart to illustrate this data.



[4]

THIS IS THE END OF THE QUESTION PAPER



General Certificate of Secondary Education 2011

Mathematics



Unit T2 (**With calculator**) Foundation Tier

[CODE]

SPECIMEN EXAMINATION PAPER

TIME

1 hour 30 minutes

INSTRUCTIONS TO CANDIDATES

Write your Centre Number and Candidate Number in the spaces provided at the top of this page.

Write your answers in the spaces provided in the question paper.

Answer all twenty three questions.

Any working should be clearly shown in the spaces provided since marks may be awarded for partially correct solutions.

You **may** use a calculator for this paper.

INFORMATION FOR CANDIDATES

The total mark for this paper is 100.

Figures in brackets printed down the right-hand side of pages indicate the marks awarded to each question or part question.

Functional Elements will be assessed in this paper.

Quality of written communication will be assessed in questions 5 and 17.

You should have a calculator, ruler, compasses and protractor.

The formula sheet is overleaf.

Centre Number

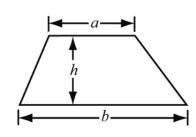


Candidate Number

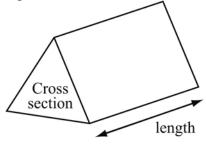
For Examiner's use only					
Question Number	Marks				
1					
2					
3					
4					
3 4 5 6 7					
6					
7					
8					
9					
10					
11					
12					
13					
14					
15					
16					
17					
18					
19					
20					
21					
22					
23					
Total Marks					

Foundation Tier Formulae Sheet

Area of trapezium = $\frac{1}{2}(a + b)h$



Volume of prism = area of cross section × length



Answer all questions

1 Five kilograms of potatoes and two kilograms of onions cost £4.10 in total. The potatoes cost 62p per kilogram.

How much would it cost in total to buy one kilogram of potatoes and one kilogram of onions?

Answer £_____ [4]

2 (a) Simplify

5p - 2r - 3p + 5r

Answer____ [2]

(b) Expand

-2(2y-3)

Answer____ [2]

3 Calculate

(a) the cube of 2.8

- Answer_____ [1]
- (b) $2.3^2 + \sqrt{1.69}$ [1]
- (c) $5.6^2 \div 3.4$

Answer_____ [2]

4 Results of a Year 12 Physics test

9	2 0 2 7 4 6	5	7			
8	0	1	6	7	8	
7	2	5	8	9	9	9
6	7	8	9			
5	4	6				
4	6					
	_					

Key 5 4 means 54%

(b)

(c)

(a) How many pupils sat the Physics test?

	Answer		[1]
What is the modal percentage mark?			
	Answer	%	[1]
What is the range of percentage marks?			
	Answer	%	[1]

5 Quality of written communication will be assessed in this question

Fred has just won £900 He has promised $\frac{1}{5}$ of it to his daughter Kathy, and $\frac{1}{4}$ of it to his son James. How much will he have left after he gives Kathy and James their shares? Show clearly each step of your working out.

Answer £ [4]

[3]

						N
		В,	,			
		2				
A						
X						

The positions of two towns A and B are shown on the grid.

- (a) A third town C is on a bearing of 120° from B and at a distance of 2.5 km from B.Using a scale of 1 cm = 0.5km, show the position of C.
- (**b**) How far is C from A?

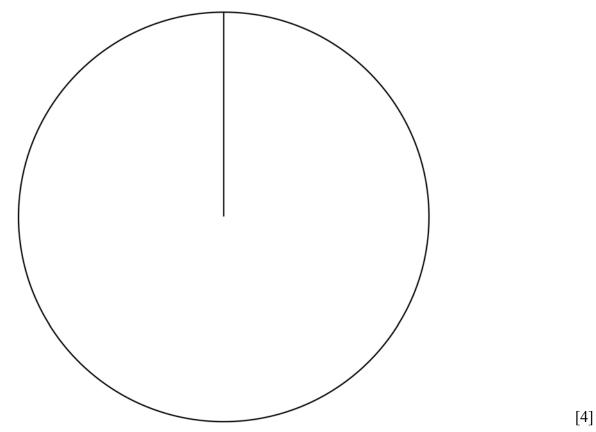
6

Answer _____ km [2]

7 The following information shows how Sinead spends her time on a Saturday.

Activity	Cleaning	Watching TV	Shopping	Using the Internet	Exercising	Sleeping
Number of hours	2	5	4	3	2	8

Draw a pie chart to illustrate this data.



8 Solve

(a)
$$\frac{x}{4} = 15$$

Answer *x* = _____ [1]

(b) 6y - 2 = 13

Answer *y* = _____ [2]

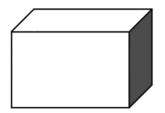
9 Write down the next two numbers in the sequence

11, 10, 8, 5, ____, ____

Answer	[2]

10 In the diagram the volume of the cuboid is 48cm³. It holds exactly 48 sugar cubes each 1cm by 1cm by 1cm.

The length of the cuboid is 4cm and the breadth is 3cm.



(a) What is the height of the cuboid?

Answer_____ [3]

(b) Write down the dimensions of another cuboid that the 48 cubes could fit into exactly.

Answer _____ cm by ____ cm [1]

11 (a) Find the value of $\frac{3.8 \times 6.2}{9.1 - 2.7}$ giving your answer correct to 1 decimal place.

Answer_____ [2]

(b) A plasma TV has a marked price of £790 In a sale its price is reduced by 15%

What is the sale price of the TV?

Answer £_____ [3]

(c) Mary's family drink 3 cartons of orange juice in 5 days.

How many cartons would Mary need to buy to last a full week?

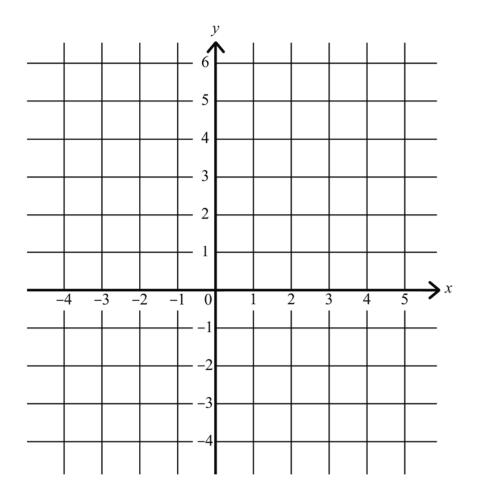
Answer _____ cartons [3]

12 Write down an expression for the total cost of x bars of chocolate at 35p each and y bottles of water at 50p each.

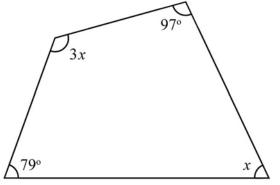
Answer_____ [2]

[3]

13 Draw the graph of y = 4x-3 on the grid below.



14

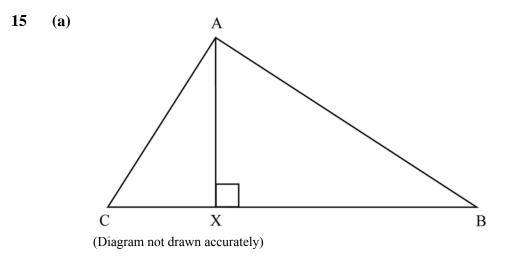


(Diagram not drawn accurately)

The quadrilateral shown has angles x, 79°, 3x, and 97°

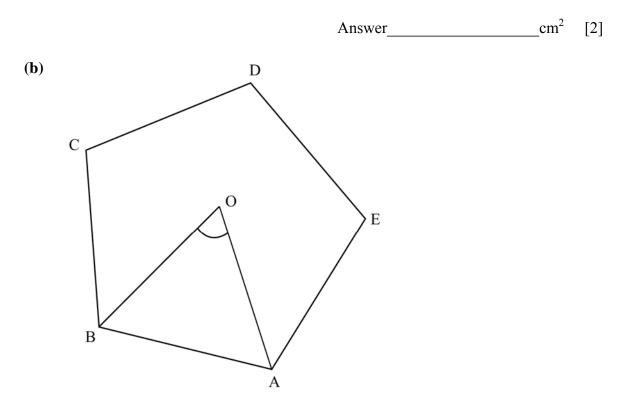
Work out the value of *x*

Answer x =_____o [4]



In the triangle ABC shown above BC = 8.5 cm and AX = 6.4 cm.

Calculate the area of the triangle ABC.



(Diagram not drawn accurately) ABCDE is a regular pentagon, with O as its centre.

Calculate the size of angle AOB.

Answer Angle AOB = _____° [2]

16 Find the area of a circle with a diameter of 3 metres.

Take $\pi = 3.14$

Answer_____m² [2]

17 (a) The speeds, in miles per hour, of the cars passing the gates of a primary school during lunch hour are recorded in the table below.

Speed (mph)	0–5	6–10	11-15	16-20	21-25	26-30
No. of cars	2	5	34	61	29	4

Represent this information using a bar chart.

						L
						Γ
						F
						F
						F
 						F
 						\vdash
						\vdash
 						\vdash
						\vdash
						\vdash
						F
						L
						L

[3]

(b) Which is the modal class interval?

Answer_____ [1]

(c) Your quality of written communication will be assessed in this question

Katy wants to know how many times a month, on average, the people in her town go to the cinema. She asks 200 people in her school.

Explain why Katy's sample may not be representative of the people in her town.

[2]

18 (a) Write 72 as a product of prime factors
Answer_____ [2]
(b) Find the lowest common multiple (LCM) of 72 and 108
(c) Find the highest common factor (HCF) of 72 and 108
(c) Find the highest common factor (HCF) of 72 and 108
Answer_____ [2]
19 Susan puts £1700 in her bank account at 4.2% simple interest each year.

Calculate the total amount in her bank account after 3 years.

Answer £_____ [3]

20 (a) Expand and shipin	20	(a)	Expand a	and simpl	ıfy
--	----	-----	----------	-----------	-----

4(2-3x) + 3(x+4)

- Answer_____ [2]
- (b) Expand $x(x^2-6)$

Answer_____ [2]

(c) Solve for x

7x + 18 = 2(x - 6)

Answer *x* =_____ [3]

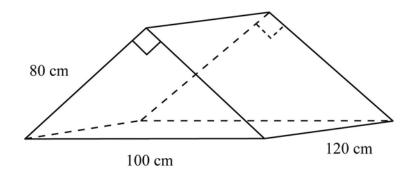
21 (a) A regular polygon has an exterior angle of 18°

Find the number of sides in the polygon.

Answer_____ [2]

(b) The diagram shows a play tent in the shape of a triangular prism.

Calculate the volume of the tent.



Answer_____cm³ [6]

22 A teacher recorded the number of hours 50 students used the internet over a 7 day period. The information is shown in the table below.

Number of Hours	Number of Students
$0 \leq h < 3$	2
$3 \le h \le 6$	5
$6 \leq h < 9$	11
$9 \le h \le 12$	12
$12 \leq h < 15$	15
$15 \leq h \leq 20$	5

(a) Calculate an estimate for the mean number of hours.

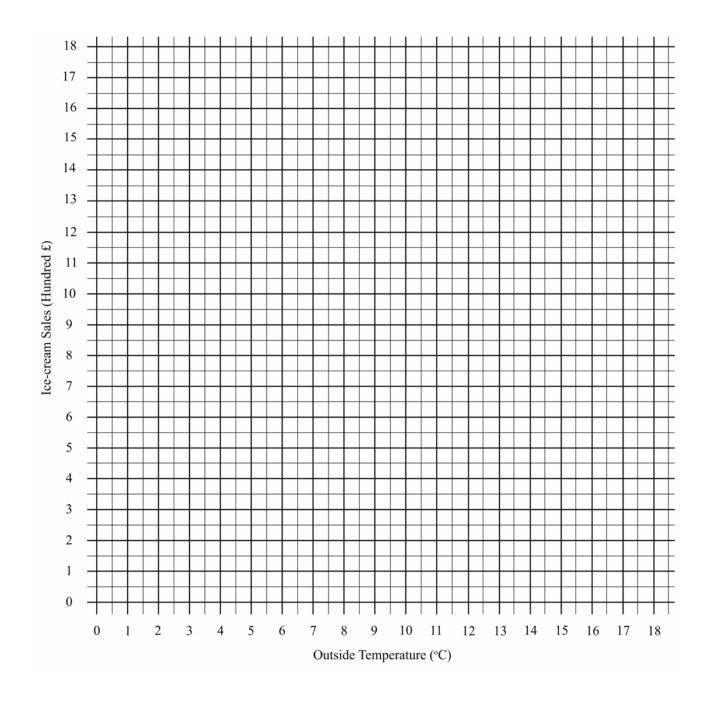
Answer_____ [4]

(b) Write down the class interval which contains the median number of hours.

Answer_____ [1]

	Outside Temperature (°C)	Ice-cream Sales (Hundred £)	
	8	6	
	12	9.5	
	18	16	
	4	2	
	10	11	
	15	13.5	
	17	14	
(a) (b)	On the graph paper opposite, draw a Describe any correlation from your g		[2
			[
(c)	Draw a line of best fit on the scatter	graph.	[

23 An ice-cream van recorded the sales of ice-cream and the temperatures over a period of a year. The results are shown in the table below.



www.xtrapapers.com

THIS IS THE END OF THE QUESTION PAPER

www.xtrapapers.com



General Certificate of Secondary Education 2011

Mathematics



Unit T3 (With calculator) Higher Tier

[CODE]

SPECIMEN EXAMINATION PAPER

TIME

2 hours

INSTRUCTIONS TO CANDIDATES

Write your Centre Number and Candidate Number in the spaces provided at the top of this page.

Write your answers in the spaces provided in the question paper.

Answer all nineteen questions.

Any working should be clearly shown in the spaces provided since marks may be awarded for partially correct solutions.

You **may** use a calculator for this paper.

INFORMATION FOR CANDIDATES

The total mark for this paper is 100.

Figures in brackets printed down the right-hand side of pages indicate the marks awarded to each question or part question.

Functional Elements will be assessed in this paper.

Quality of written communication will be assessed in **questions 15** and **17**. You should have a calculator, ruler, compasses and protractor.

The formula sheet is overleaf.

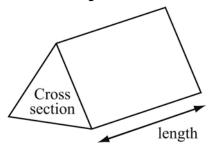
Centre Number						
71						



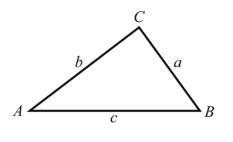
For Exai use o	
Question	
Number	Marks
1	
2	
3	
4	
5	
6	
7	
8	
9	
10	
11	
12	
13	
14	
15	
16	
17	
18	
19	
Total	
Marks	

Higher Tier Formulae Sheet

Volume of prism = area of cross section × length







Sine Rule: $\frac{a}{\sin A} = \frac{b}{\sin B} = \frac{c}{\sin C}$

Cosine Rule:
$$a^2 = b^2 + c^2 - 2bc \cos A$$

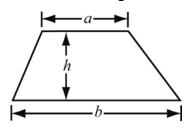
Area of triangle = $\frac{1}{2}ab\sin C$

Quadratic Equation

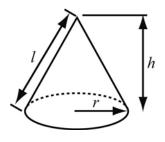
The solutions of $ax^2 + bx + c = 0$ where $a \neq 0$, are given by

$$x = \frac{-b \pm \sqrt{b^2 - 4ac}}{2a}$$

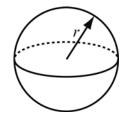
Area of trapezium = $\frac{1}{2}(a+b)h$



Volume of cone = $\frac{1}{3}\pi r^2 h$ **Curved surface area of cone** = πrl



Volume of sphere = $\frac{4}{3}\pi r^3$ Surface area of sphere = $4\pi r^2$



Answer all questions

1 (a) Find the value of
$$\frac{3.8 \times 6.2}{9.1 - 2.7}$$
, giving your answer correct to 1 decimal place.

Answer _____ [2]

(b) A plasma TV has a marked price of £790 In a sale its price is reduced by 15%

Answer £ _____ [2]

(c) Mary's family drink 3 cartons of orange juice in 5 days.

How many cartons would Mary need to buy to last a full week?

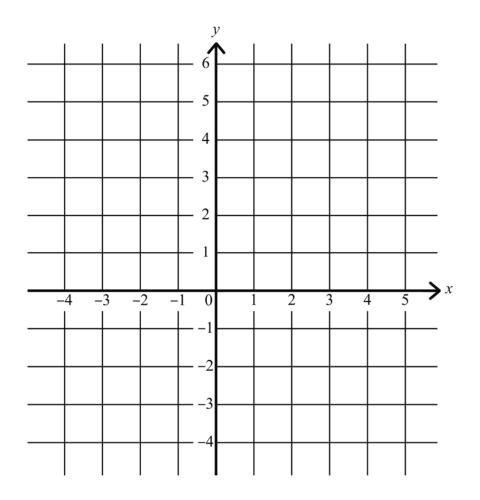
Answer _____ cartons [3]

2 Write down an expression for the total cost of *x* bars of chocolate at 35p each and *y* bottles of water at 50p each.

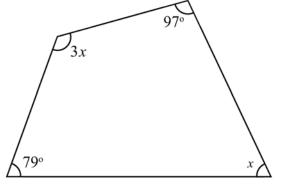
Answer _____ [2]

[3]

3 Draw the graph of y = 4x - 3 on the grid below.



4

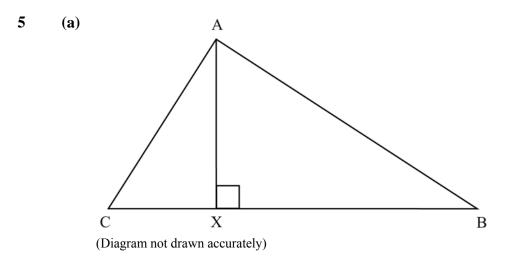


(Diagram not drawn accurately)

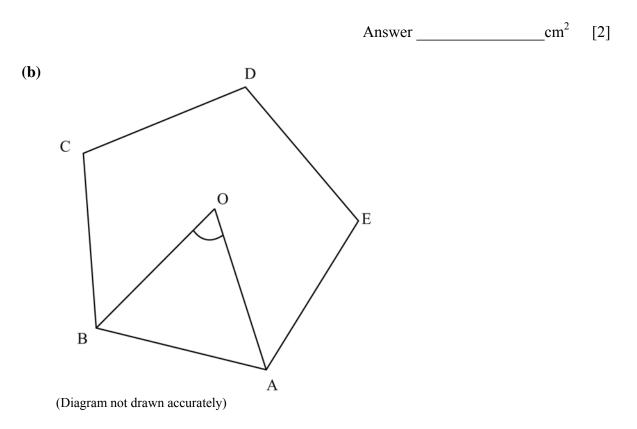
The quadrilateral shown has angles of x, 79°, 3x and 97°

Work out the value of *x*

Answer x =_____o [4]



In the triangle ABC shown above, BC = 8.5 cm and AX = 6.4 cm. Calculate the area of the triangle ABC.



ABCDE is a regular pentagon, with O as its centre.

Calculate the size of the angle AOB.

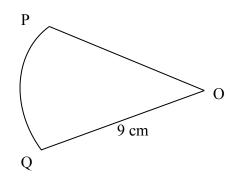
Answer angle AOB = _____° [2]

6 A line is measured as 3.21 metres to the nearest centimetre.

What is the minimum and maximum length of the line?

Answer: minimum = _____ m [1]

maximum = _____m [1]



OPQ is a sector of the circle, centre O, with radius 9cm.

Angle POQ = 45°

(a) Work out the perimeter of the sector OPQ

Answer _____ cm [3]

(b) Work out the area of the sector OPQ

Answer _____ cm² [2]

8 A teacher recorded the scores in a Mental Maths test for her year 10 class.

19, 46, 27, 35, 11, 13, 22, 34, 18, 26, 32, 44, 34, 16

Construct a stem and leaf diagram to represent this information.

[3]

9 The speeds, in miles per hour, of the cars passing the gates of a primary school during lunch hour are recorded in the table below.

Speed (mph)	0–5	6–10	11–15	16–20	21–25	26–30
No. of cars	2	5	34	61	29	4

(a) On the grid below, represent this information using a statistical diagram.

[3]

(b) Which is the modal class interval?

10 (a) Write 72 as a product of prime factors.

11

		Answer	[2]		
(b)	Find the lowest common multiple (LCM) of 72 and 10)8			
		Answer	[2]		
(c)	Find the highest common factor (HCF) of 72 and 108				
		Answer	[2]		
Susan puts £1700 in her bank account at 4.2% simple interest each year.					
Calculate the total amount in her bank account after 3 years.					

Answer £_____ [3]

12 (a) Expand and simplify

4(2-3x) + 3(x+4)

Answer _____ [2]

(b) Expand

 $x(x^2-6)$

Answer _____ [2]

(c) Solve for x

7x + 18 = 2(x - 6)

Answer _____ [3]

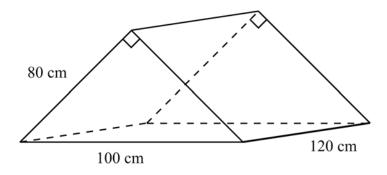
13 (a) A regular polygon has an exterior angle of 18°Find the number of sides in the polygon.

Answer _____ [2]

(b) The diagram shows a play tent in the shape of a triangular prism.

Calculate the volume of the tent.

Show all your working.



Answer _____ cm³ [6]

14 A teacher recorded the number of hours 50 students used the Internet over a 7 day period. The information is recorded in the table below.

Number of Hours	Number of Students
$0 \leq h < 3$	2
$3 \le h \le 6$	5
$6 \leq h < 9$	11
$9 \le h < 12$	12
$12 \leq h < 15$	15
$15 \leq h < 20$	5

(a) Calculate an estimate for the mean number of hours.

Answer _____ [4]

(b) Write down the class interval which contains the median number of hours.

Answer _____ [1]

[1]

15 An ice-cream van recorded the sales of ice-cream and the temperatures over a period of a year. The results are shown in the table below.

Outside Temperature (°C)	Ice-cream Sales (Hundred £)
8	6
12	9.5
18	16
4	2
10	11
15	13.5
17	14

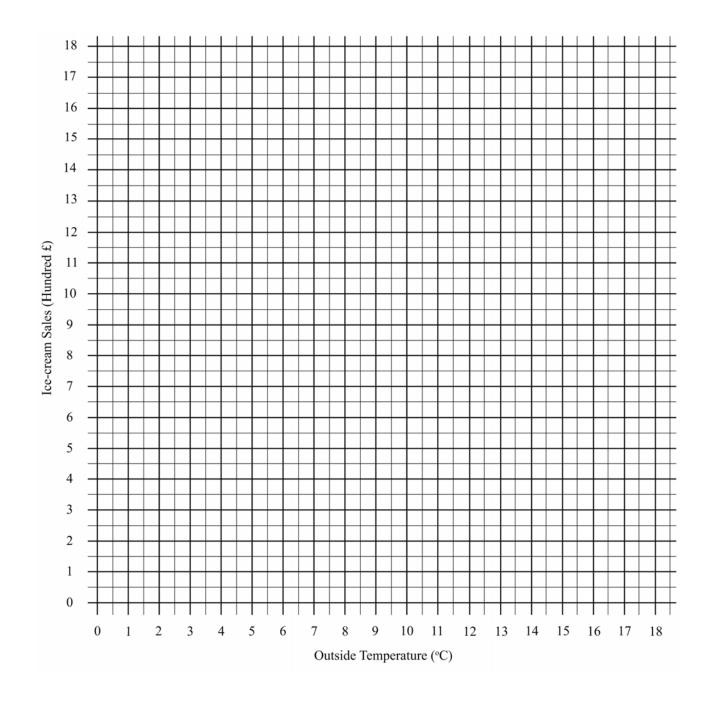
(a) On the graph paper opposite, draw a scatter graph for the data. [2]

(b) Your quality of written communication will be assessed in this question.

Describe any correlation from the graph.

_____[2]

(c) Draw a line of best fit on the scatter graph.



16 (a)Jenny bought a new car for £12,500Three years later she sold it for £7,600

Calculate the percentage loss in value.

Answer ____% [2]

(b) Each time a ball is dropped it rebounds to $\frac{3}{5}$ of its height. A ball is dropped from a height of 3 metres.

How many times will it bounce before rebounding to a height of less than 0.5 metre?

Answer _____ times [2]

(c) A coat is priced at £117 in a sale. This represents a saving of 35% on its original price.

What was the original price of the coat?

Answer £ [3]

17 (a) (i) Factorise

$$x^2 + x - 12$$

Answer _____ [2]

(ii) Hence solve

$$x^2 + x - 12 = 0$$

Answer _____ [1]

Quality of written communication will be assessed in parts (b) and (c)

(b) Solve

$$\frac{x+3}{4} - \frac{2x-1}{3} = \frac{1}{4}$$

Show clearly each step of your working out.

Answer _____ [4]

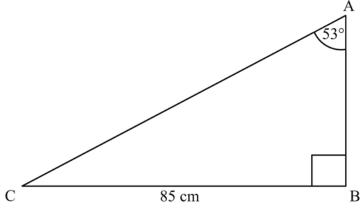
(c) Solve the simultaneous equations

$$2y - 5x = 18$$
$$3y + 2x = -11$$

Show clearly each step of your working out.

Answer $x = ____y = ____[5]$

18 (a) The diagram shows a ladder, AC, leaning against the wall of a house.

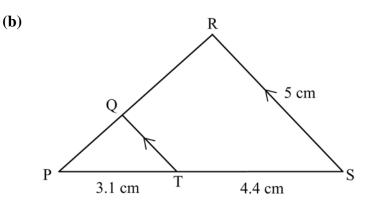


(Diagram not drawn to scale)

In the triangle ABC, angle ABC = 90° , angle CAB = 53° and CB = 85 cm.

How high up the wall does the ladder reach?

Answer AB =_____ cm [3]



(Diagram not drawn accurately)

In the diagram above TQ is parallel to SR. Triangles PQT and PRS are similar. PT = 3.1 cm, TS = 4.4 cm. RS = 5 cm

Find the length of QT, giving your answer correct to 3 significant figures.

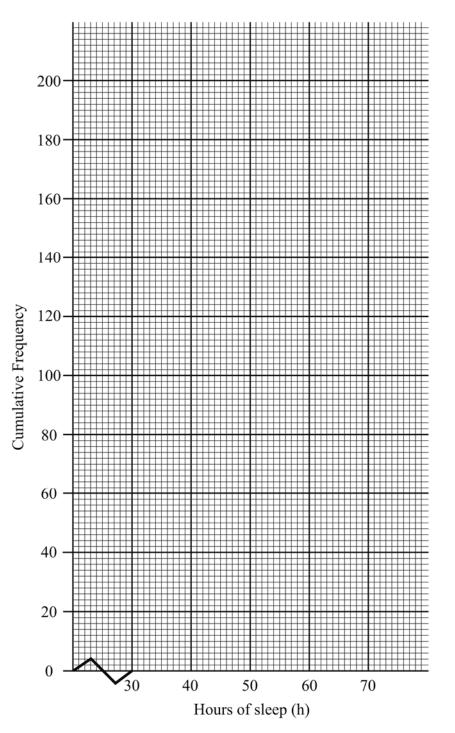
Answer QT =_____ cm [3]

[4]

19 In a survey, 200 people under the age of 25 were asked how many hours of sleep they had during the past week. The results of the survey are shown in the table below.

Hours of sleep (h)	h≤35	35 <h≤40< th=""><th>40<h≤45< th=""><th>45<h≤50< th=""><th>50<h≤55< th=""><th>55<h≤60< th=""><th>60<h≤65< th=""><th>65<h≤70< th=""></h≤70<></th></h≤65<></th></h≤60<></th></h≤55<></th></h≤50<></th></h≤45<></th></h≤40<>	40 <h≤45< th=""><th>45<h≤50< th=""><th>50<h≤55< th=""><th>55<h≤60< th=""><th>60<h≤65< th=""><th>65<h≤70< th=""></h≤70<></th></h≤65<></th></h≤60<></th></h≤55<></th></h≤50<></th></h≤45<>	45 <h≤50< th=""><th>50<h≤55< th=""><th>55<h≤60< th=""><th>60<h≤65< th=""><th>65<h≤70< th=""></h≤70<></th></h≤65<></th></h≤60<></th></h≤55<></th></h≤50<>	50 <h≤55< th=""><th>55<h≤60< th=""><th>60<h≤65< th=""><th>65<h≤70< th=""></h≤70<></th></h≤65<></th></h≤60<></th></h≤55<>	55 <h≤60< th=""><th>60<h≤65< th=""><th>65<h≤70< th=""></h≤70<></th></h≤65<></th></h≤60<>	60 <h≤65< th=""><th>65<h≤70< th=""></h≤70<></th></h≤65<>	65 <h≤70< th=""></h≤70<>
Frequency	0	7	10	16	69	64	29	5
Cumulative Frequency								

(a) Use the data to complete the cumulative frequency table and then draw the cumulative frequency graph on the grid below.



- (**b**) Use your graph to find
 - (i) the median

Answer hours [1]

(ii) the interquartile range

Answer hours [2]

www.xtrapapers.com

THIS IS THE END OF THE QUESTION PAPER

www.xtrapapers.com



General Certificate of Secondary Education 2011

Mathematics



Unit T4 (**With calculator**) Higher Tier

[CODE]

SPECIMEN EXAMINATION PAPER

TIME

2 hours

INSTRUCTIONS TO CANDIDATES

Write your Centre Number and Candidate Number in the spaces provided at the top of this page.

Write your answers in the spaces provided in the question paper.

Answer all nineteen questions.

Any working should be clearly shown in the spaces provided since marks may be awarded for partially correct solutions.

You **may** use a calculator for this paper.

INFORMATION FOR CANDIDATES

The total mark for this paper is 100. Figures in brackets printed down the right-hand side of pages indicate the marks awarded to each question or part question. Functional elements will be assessed in this paper. Quality of written communication will be assessed in **question 2**. You should have a calculator, ruler, compasses and protractor. The formula sheet is overleaf.

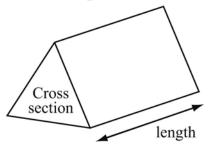
Centre Number				
71				

Candidate Number

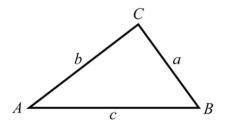
For Examiner's use only				
Question Number	Marks			
1				
2				
3				
4				
5				
6				
7				
8				
9				
10				
11				
12				
13				
14				
15				
16				
17				
18				
19				
Total Marks				

Higher Tier Formulae Sheet

Volume of prism = area of cross section × length



In any triangle ABC



Sine Rule: $\frac{a}{\sin A} = \frac{b}{\sin B} = \frac{c}{\sin C}$

Cosine Rule:
$$a^2 = b^2 + c^2 - 2bc \cos A$$

Area of triangle = $\frac{1}{2}ab \sin C$

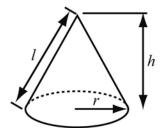
Quadratic Equation

The solutions of $ax^2 + bx + c = 0$ where $a \neq 0$, are given by

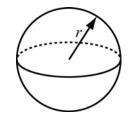
$$x = \frac{-b \pm \sqrt{b^2 - 4ac}}{2a}$$

Area of trapezium = $\frac{1}{2}(a+b)h$

Volume of cone = $\frac{1}{3}\pi r^2 h$ **Curved surface area of cone** = πrl



Volume of sphere $= \frac{4}{3}\pi r^3$ Surface area of sphere $= 4\pi r^2$



		Answer all questions					
1	(a)	Each time a ball is dropped it rebounds to $\frac{3}{5}$ of its height. A ball is dropped from a height of 3 metres.					
		How many times will it bounce before rebounding to a height of less than 0.5 metre?					
		Answer times [2]]				
	(b)	A coat is priced at £117 in a sale. This represents a saving of 35% on its original price.					
		What was the original price of the coat?					
		Answer £ [3]]				
2	(a)	(i) Factorise $x^2 + x - 12$					
		Answer [2]]				
		(ii) Hence solve $x^2 + x - 12 = 0$					
		Answer $x = $ [1]]				
		Quality of written communication will be assessed in parts (b) and (c)					

Quality of written communication will be assessed in parts (b) and (c).

(b) Solve

 $\frac{x+3}{4} - \frac{2x-1}{3} = \frac{1}{4}$

Show clearly each step of your working out.

Answer x = [4]

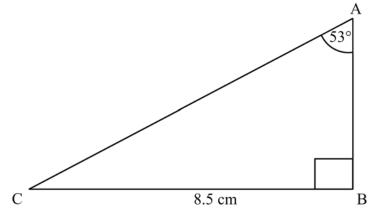
(c) Solve the equations

2y - 5x = 18and 3y + 2x = -11

Show clearly each step of your working out.

Answer x =_____ y =_____ [5]

3 The diagram shows a ladder, AC, leaning against the wall of a house.

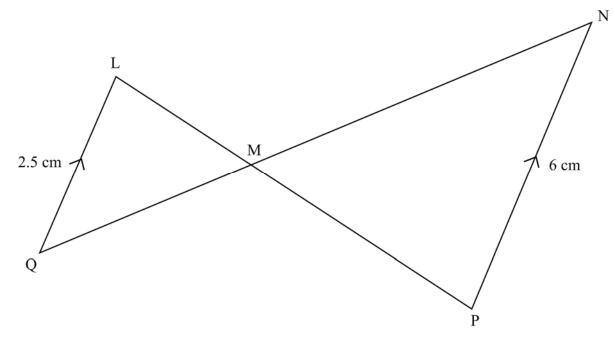


(Diagram not drawn accurately)

In the triangle ABC, angle ABC = 90° , angle CAB = 53° and CB = 8.5 cm.

How high up the wall does the ladder reach?

Answer AB = _____ cm [2]



(Diagram not drawn accurately)

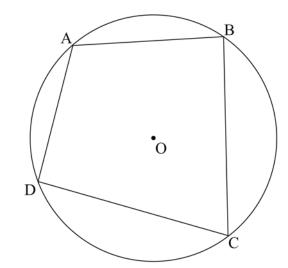
In the diagram above, QL is parallel to PN. The triangles LMQ and MNP are similar.

QL = 2.5 cm, PN = 6 cm and LP = 10.2 cm.

Find the lengths of LM and MP.

Answer LM = _____ cm

MP = _____ cm [4]



5

ABCD is a cyclic quadrilateral in the circle with centre O.

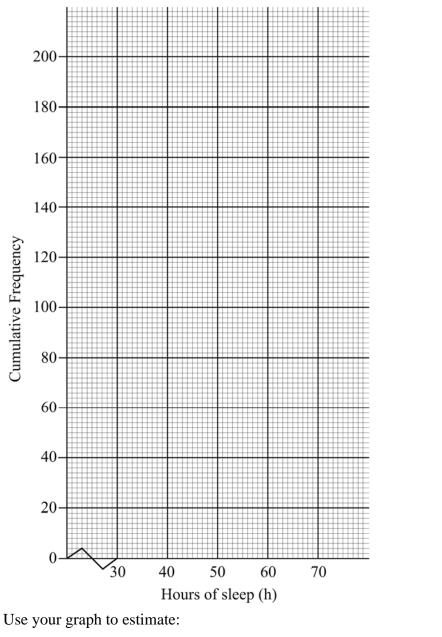
Prove that the opposite angles in a cyclic quadrilateral add up to 180°

[4]

6 In a survey, 200 people under the age of 25 were asked how many hours of sleep they had during the past week. The results of the survey are shown in the table below.

Hours of sleep (h)	h≤35	35 <h≤40< th=""><th>40<h≤45< th=""><th>45<h≤50< th=""><th>50<h≤55< th=""><th>55<h≤60< th=""><th>60<h≤65< th=""><th>65<h≤70< th=""></h≤70<></th></h≤65<></th></h≤60<></th></h≤55<></th></h≤50<></th></h≤45<></th></h≤40<>	40 <h≤45< th=""><th>45<h≤50< th=""><th>50<h≤55< th=""><th>55<h≤60< th=""><th>60<h≤65< th=""><th>65<h≤70< th=""></h≤70<></th></h≤65<></th></h≤60<></th></h≤55<></th></h≤50<></th></h≤45<>	45 <h≤50< th=""><th>50<h≤55< th=""><th>55<h≤60< th=""><th>60<h≤65< th=""><th>65<h≤70< th=""></h≤70<></th></h≤65<></th></h≤60<></th></h≤55<></th></h≤50<>	50 <h≤55< th=""><th>55<h≤60< th=""><th>60<h≤65< th=""><th>65<h≤70< th=""></h≤70<></th></h≤65<></th></h≤60<></th></h≤55<>	55 <h≤60< th=""><th>60<h≤65< th=""><th>65<h≤70< th=""></h≤70<></th></h≤65<></th></h≤60<>	60 <h≤65< th=""><th>65<h≤70< th=""></h≤70<></th></h≤65<>	65 <h≤70< th=""></h≤70<>
Frequency	0	7	10	16	69	64	29	5
Cumulative Frequency								

(a) Use the data in the table to construct a cumulative table and then draw the cumulative frequency graph on the grid opposite.



(i) the median

(b)

Answer _____ [1]

(ii) the interquartile range

Answer _____ [2]

(c) A similar survey of people over the age of 55 found that they had a median of 55 hours of sleep and an interquartile range of 11 hours.

Use this information to comment on the sleeping habits of people aged over 55 compared with those of people aged under 25.

7 The box and whisker diagrams below show the distributions of the lengths of fish found in two rivers in Co. Tyrone.

Rive	er A		
Rive	r B ⊨	-	
(a)	$\begin{array}{c ccccccccccccccccccccccccccccccccccc$	10 12 14 16 18 20 22 24 26 28 30 ngths of the fish on average longer?	
	Explain your answer.		
	Answer	Reason	
(b)	In which river are the le	nothe of the fish more veriable?	[1]
(0)	Explain your answer.	ngths of the fish more variable?	
	Answer	Reason	
			[1]

8 Find the **exact** value of:

(a)
$$64^{\frac{3}{2}} \times 9^{-1}$$

Answer _____ [2]

(b)
$$\frac{3^{-3}}{5^{0} \times 16^{0.25}}$$

Answer _____ [3]

(c) $216^{-\frac{2}{3}}$

Answer _____ [2]

9 (a) Expand and simplify

$$(2x + y)(3x - 2y)$$

Answer _____ [3]

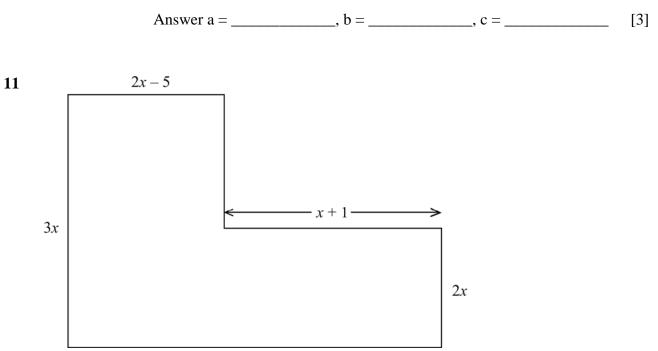
(b) Simplify

$$\frac{x^2-9}{2x^2+5x-3}$$

Answer _____ [3]

10 The equation of the straight line which passes through the point (0, -1) and which is perpendicular to the line y = 4x + 3 can be written in the form ax + by + c = 0, where a, b and c are all integers.

Find the values of a, b and c.



(Diagram not drawn to scale)

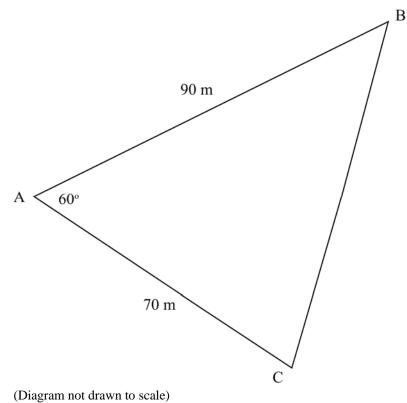
In the shape above, all the corners are right angles and all measurements are in cm. The total area of the shape is 35 cm^2 .

(a) Show that $8x^2 - 13x - 35 = 0$

[2]

(b) Solve $8x^2 - 13x - 35 = 0$, giving your answer correct to 3 significant figures.

12 The diagram shows a triangular building plot.



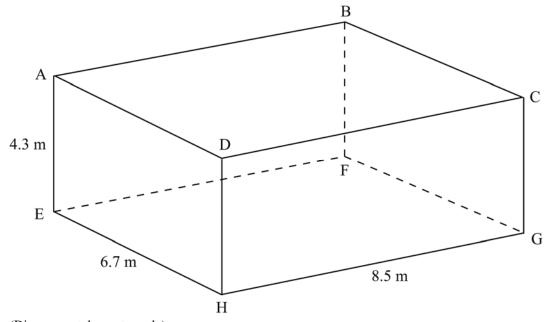
In the triangle AB = 90 m, AC = 70 m and angle $BAC = 60^{\circ}$

(a) Calculate the length of BC.

Answer _____ m [2]

(b) Calculate the area of triangle ABC.

Answer _____ [3]



(Diagram not drawn to scale)

13

The open box above is a cuboid with dimensions 8.5 m by 6.7 m by 4.3 m.

(a) Calculate the length AG.

Answer _____ m [2]

(b) Calculate the angle between AG and the base EFGH.

Answer ______ ° [3]

14 Which of these three equations has a rational solution?

A: $0.4x^2 = 4$ B: $4 - x^2 = 1$ C: $\frac{2}{3}x^3 = 18$

Explain your answer

Answer	Reason		
-			

[2]

15 (a) Factorise fully $12ax^2 + 14axy - 6ay^2$

Answer _____ [3]

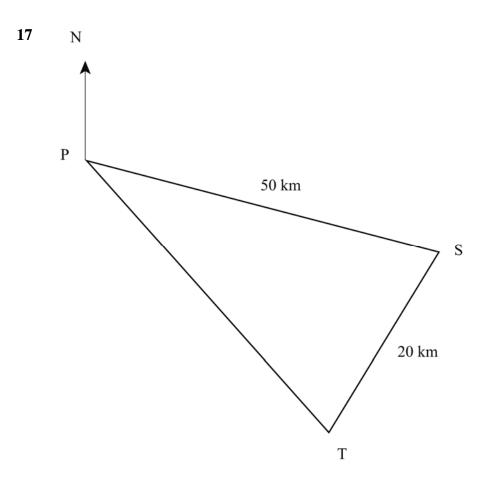
(b) Given that $x^2 - 14x + p \equiv (x + q)^2$, find the values of p and q.

16 Solve
$$\frac{2x}{x-2} - \frac{4}{x+1} = 5$$

A solution by trial and improvement will not be accepted.

Show clearly each step of your working out.

Answer x = [7]



The diagram represents the position of two ships, S and T, one hour after leaving a port P.

S travelled on a bearing of 130° and is 50 km from P. T travelled on a bearing of 153° and is 20 km from S.

(a) What is the bearing of S from T?

Answer _____ ° [2]

(**b**) Calculate how far T is from P.

Answer _____ km [2]

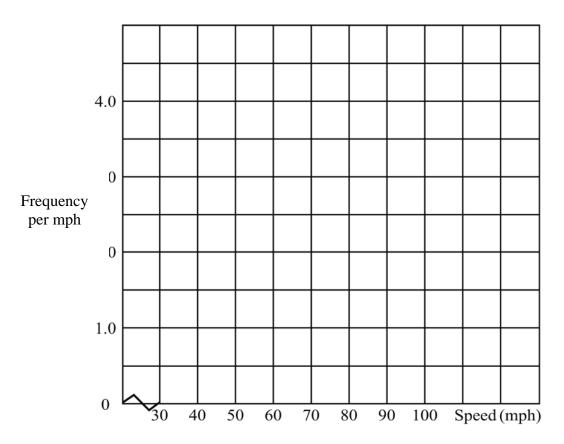
[3]

18 A police radar checked the speeds of cars travelling along a section of a dual-carriageway.

The results for 100 cars are shown in the table below.

Speed, S (mph)	30≤S<45	45≤S<60	60≤S<70	70≤S<80	80≤S<100
Frequency	9	12	18	37	24

(a) Draw a histogram on the grid below to show this information.



(b) The speed limit on this part of the dual-carriageway is 88 mph.

Estimate the number of cars that were over the speed limit.

Answer _____ cars [2]

(c) Estimate the median speed of the 100 cars.

Answer _____ mph [2]

19The table below shows information about the 800 pupils at a High School.Year GroupNo. of BoysNo. of Girls

Year Group	No. of Boys	No. of Girls
8	110	88
9	95	84
10	80	76
11	73	75
12	64	55

The editor of the school magazine wishes to carry out a survey of pupils' views about the school canteen.

He is going to do this by taking a sample of 50 pupils to answer the survey.

(a) One option is to go to the school library and select 50 pupils at random from there.

Explain why this might not produce a fair sample.

Answer

[1]

If the sample is to be fair, the editor decides that a stratified sample would be best.

(b) Work out the number of boys who should be in the stratified sample.

Answer _____ boys [2]

(c) How many year 8 girls should be in the stratified sample?

Answer _____ year 8 girls [2]

[2]

(d) The editor says that, according to the data in the table, there should be exactly twice as many year 8 boys in the stratified sample as year 12 girls.

Is the editor correct?

You must show working to justify your answer.

Answer	because	_

www.xtrapapers.com

THIS IS THE END OF THE QUESTION PAPER

BLANK PAGE

www.xtrapapers.com



General Certificate of Secondary Education

2012

Mathematics



Unit T5 Paper 1 (**non calculator**) Foundation Tier

[CODE]

SPECIMEN EXAMINATION PAPER

TIME

1 hour

INSTRUCTIONS TO CANDIDATES

Write your Centre Number and Candidate Number in the spaces provided at the top of this page.

Write your answers in the spaces provided in the question paper. Answer **all twelve** questions.

Any working should be clearly shown in the spaces provided since marks may be awarded for partially correct solutions.

You must not use a calculator for this paper.

INFORMATION FOR CANDIDATES

The total mark for this paper is 50. Figures in brackets printed down the right-hand side of pages indicate the marks awarded to each question or part question. Functional Elements will be assessed in this paper. Quality of written communication will be assessed in **questions 8** and **10**. You should have a ruler, compasses and protractor. The formula sheet is overleaf. Centre Number

71

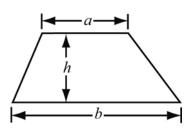
Candidate Number



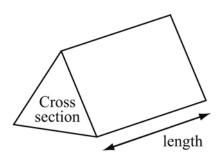
For Examiner's use only				
Question Number	Marks			
1				
2				
3				
4				
5				
6				
7				
8				
9				
10				
11				
12				
Total Marks				

Foundation Tier Formulae Sheet

Area of trapezium = $\frac{1}{2}(a+b)h$

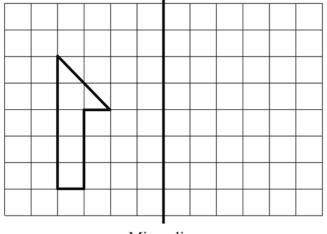


Volume of prism = area of cross section × length



			Answer all questions		
1	(a)	5386	people attended a concert		
		Write	e		
		(i)	5386 correct to the nearest 10		
				Answer	[1]
		(ii)	5386 correct to the nearest 100		
				Answer	[1]
	(b)	Estin	nate		
		(i)	96 × 7.3		
				Answer	[2]
		(ii)	810 ÷ 4.1		
				Answer	[2]
		(iii)	$\sqrt{90}$		
				Answer	[1]

2 Draw the reflection of the shape below in the mirror line.



Mirror line

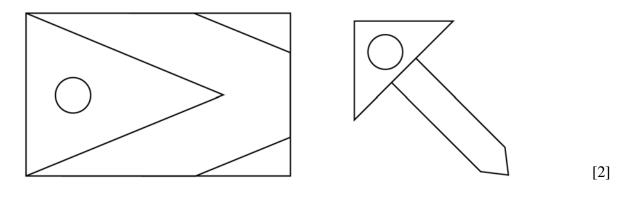
[2]

3 A book costs £3.99

How many of these books could I buy with £30?

Answer _____ [2]

4 Draw a line of symmetry on each of the following shapes.



- 5 Calculate
 - (a) $5+3\times9$



(b) $18 - 6 \div 2$

Answer _____ [1]

6 R = 2S + 3T

Find R when S = 11 and T = 5

Answer _____ [2]

7 A letter is selected at random from the word EXAMINATION Write down the probability that the letter selected is (a) the letter A Answer _____ [1] (**b**) a vowel Answer _____ [1] (c) not in the word EXAM Answer _____ [2] Your quality of written communication will be assessed in this question. 8 Give four properties of a square.

9 Laura has a box of sweets which contain nut sweets and toffee sweets.

The ratio of nut sweets to toffee sweets is 3:4

(a) There are 12 nut sweets in the box.

10

How many toffee sweets are there?

		Answer	[2]
(b)	Laura eats 2 nut sweets.		
	What fraction of the remaining sweets are nuts?		
		Answer	[2]
(a)	A survey of 1000 people found that the probability of is 0.15	being left-handed	
	What is the probability of being right-handed?		

Answer _____ [1]

(b) The table below shows the results of a survey taken in a class of Year 12 pupils.

	Boys	Girls
Left-handed	2	1
Right-handed	13	12

A pupil is chosen at random from the class.

What is the probability that the pupil is left-handed?

Answer	[2]
--------	-----

(c) Your quality of written communication will be assessed in this question.

Which of the two surveys, in (a) or (b), is likely to be the more accurate?

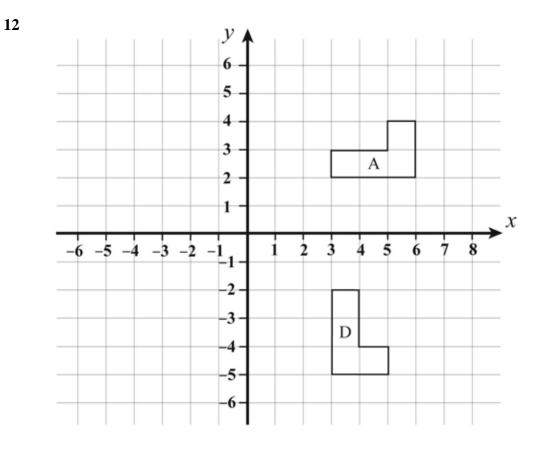
Give a reason for your answer.

Answer	Reason

11	(a)	Write down the reciprocal of 4					
		Answer	[1]				
	(b)	Work out					
		$(12) \div (-4)$					
		Answer	[1]				
	(c)	David said, "When you subtract any number from an even number you always get an even number." His teacher replied. "That's not correct, David."					
		Give an example to show why David's statement was incorrect.					
		Answer					
			[2]				
	(d)	Write down the two numbers which are the square roots of 49					
		Answer	[1]				
	(e)	Write down the meaning of 0.57					
		Answer	[1]				

89

[2]



(a) Draw the image of the shape A after a reflection in the line x = 2 Label it B. [2]

- (b) Draw the image of the shape A after a translation $\begin{pmatrix} -7 \\ -3 \end{pmatrix}$ and label it C.
- (c) Describe fully the single transformation which maps the shape A onto the shape D.

THIS IS THE END OF THE QUESTION PAPER

BLANK PAGE

www.xtrapapers.com



General Certificate of Secondary Education 2012

Mathematics



Unit T5 Paper 2 (With calculator) Foundation Tier

[CODE]

SPECIMEN EXAMINATION PAPER

TIME

1 hour

INSTRUCTIONS TO CANDIDATES

Write your Centre Number and Candidate Number in the spaces provided at the top of this page.

Write your answers in the spaces provided in the question paper.

Answer all twelve questions.

Any working should be clearly shown in the spaces provided since marks may be awarded for partially correct solutions.

You may use a calculator for this paper.

INFORMATION FOR CANDIDATES

The total mark for this paper is 50. Figures in brackets printed down the right-hand side of pages indicate the marks awarded to each question or part question. Functional Elements will be assessed in this paper. You should have a calculator, ruler, compasses and protractor.

The formula sheet is overleaf.

Centre Number

71

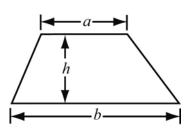
Candidate Number



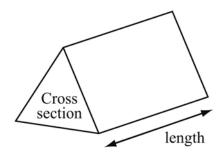
For Examiner's use only					
Question Number	Marks				
1					
2					
3					
4					
5					
6					
7					
8					
9					
10					
11					
12					
Total Marks					

Foundation Tier Formulae Sheet

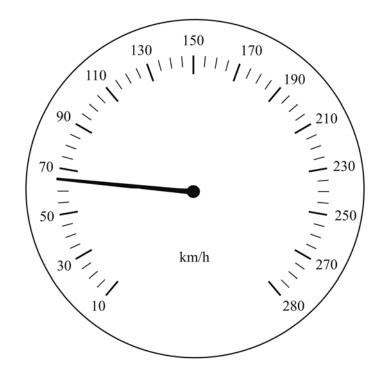
Area of trapezium $=\frac{1}{2}(a+b)h$



Volume of prism = area of cross section × length



Answer all questions

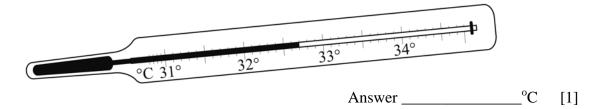


1

(a) The speedometer above indicates the speed in km/h.At what speed is the vehicle travelling?

Answer _____km/hr [1]

- (b) On the speedometer above draw an arrow to show a speed of 138 km/h. [1]
- (c) Write down the temperature shown on the garden thermometer below.



2 Trudy buys a length of ribbon to make 24 badges each 5.6 cm long.What length of ribbon should she buy?

[3]

3 Gavin is a plumber. When called out to a job, he calculates the cost for the job using the formula:

Cost = £25 + rate per hour × number of hours

(a) If Gavin works for 3 hours and charges £18 per hour, what will the total cost be?

Answer £ _____ [2]

(b) Gavin charges $\pounds 20$ per hour and costs a job at $\pounds 165$

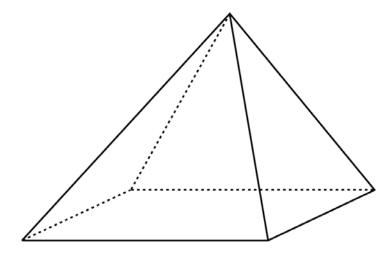
How long does he expect it will take him?

Answer _____hrs

(c) What is his callout fee?

Answer £ _____ [1]

4 This diagram shows a square based pyramid.



(a) How many edges does the pyramid have?

	Answer	[1]
(b)	How many faces does the pyramid have?	
	Answer	[1]
(c)	How many congruent faces does the pyramid have?	

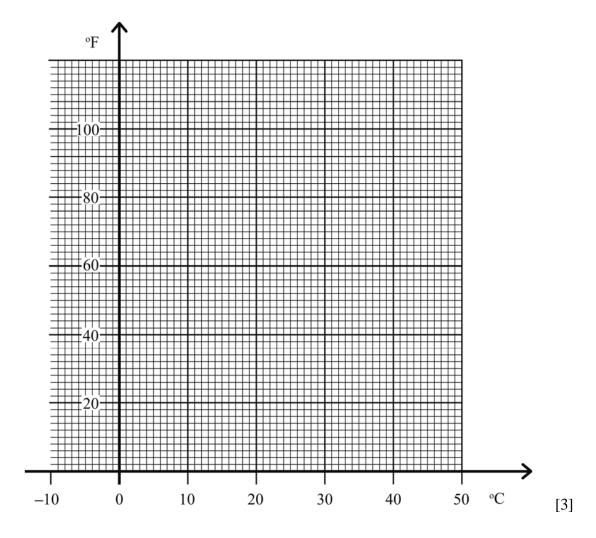
Answer _____ [1]

www.xtrapapers.com

°C	-5	0	5	10	15	20	25	30	35	40
°F	23	32	41	50	59	68	77	86	95	104

5

(a) Use the values in the table above to draw the conversion graph from °C to °F.



(b) Use the graph to convert 45° F to $^{\circ}$ C.

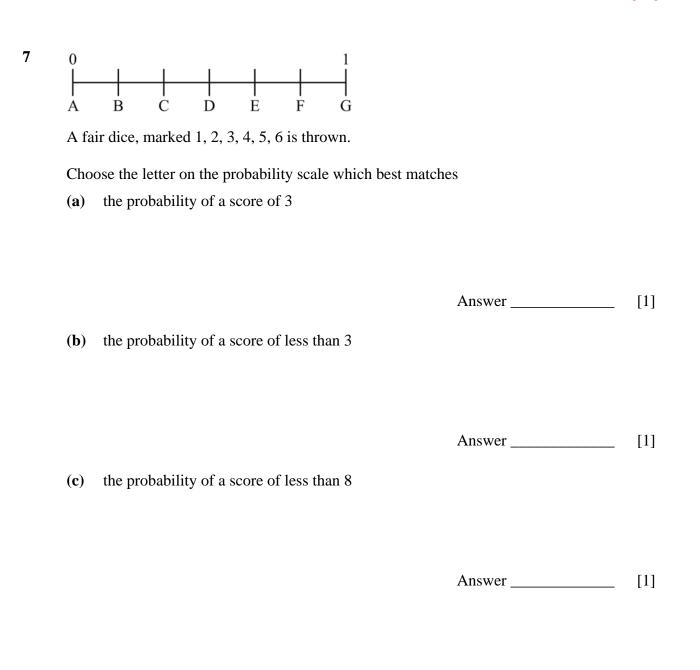


(c) Use the graph to convert 32° C to °F.

Answer ______ °F [1]

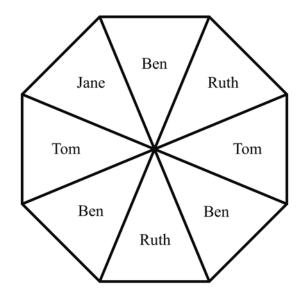
6	(a)	Ciaran's soup recipe requires 2 litres of stock. His measuring jug is marked in pints.							
		Would 3 pints be enough?							
		Explain your answer.							
		[2]							
	(b)	Amanda's new baby weighs 4 kilograms. Granny wants to know the weight in pounds.							
		What is the baby's approximate weight in pounds?							
		Answer pounds [2]							
	(c)	Paul cycled 20 miles to his friend's house.							
		Approximately how many kilometres is this?							
		Answer km [2]							
	(d)	Paul left home at 11.40 and arrived at his friend's house at 13.35							
		Work out the time taken for his journey?							

Answer _____ [2]



8 The spinner below is a regular octagon.

It can land on any name.



(a) Which name is the spinner most likely to land on?

Answer _____ [1]

The spinner is spun 400 times.

(b) How many times would you expect the spinner to land on Ruth or Tom?

Answer_____ [2]

9 (a) The exchange rate is £1 = €1.12
Kate pays €14.50 for a meal
How much does this cost in pounds?

Answer £ [2]	
------------	---	---	--

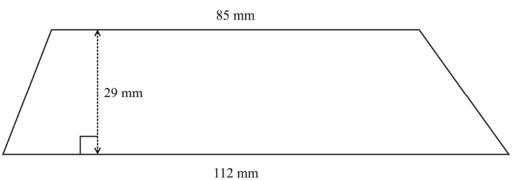
(b) Jason invests £3500 in an Individual Savings Account (ISA) for 3 years at 6% p.a.

How much simple interest does he earn?

Answer _____ [3]

(c) The diagram shows a piece of glass needed to repair a stained glass window.

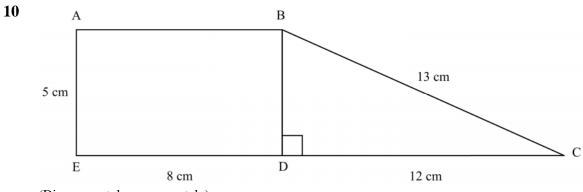
Calculate the area of the glass.



(Diagram not drawn accurately)

Give your answer to an appropriate degree of accuracy.

Answer _____ mm² [3]



(Diagram not drawn accurately)

ABDE is a rectangle and BCD is a right-angled triangle.

Calculate

(a) the perimeter of ABCDE

Answer _____ cm [1]

(b) the area of ABCDE

Answer _____ cm² [3]

11 Simplify

(a) $a^4 \times a^3$

 $(\mathbf{b}) \qquad \frac{b^2}{b^5}$

Answer _____ [1]

Answer _____ [1]

12 Solve the inequality, $-4 < 3n + 1 \le 10$, where n is an integer.

Answer _____ [3]

THIS IS THE END OF THE QUESTION PAPER

BLANK PAGE



General Certificate of Secondary Education 2012

Mathematics



Unit T6 Paper 1 (**Non Calculator**) Higher Tier

[CODE]

SPECIMEN EXAMINATION PAPER

TIME

1 hour 15 minutes

INSTRUCTIONS TO CANDIDATES

Write your Centre Number and Candidate Number in the spaces provided at the top of this page.

Write your answers in the spaces provided in the question paper. Answer **all fifteen** questions.

Any working should be clearly shown in the spaces provided since marks may be awarded for partially correct solutions.

You **must not** use a calculator for this paper.

INFORMATION FOR CANDIDATES

The total mark for this paper is 50. Figures in brackets printed down the right-hand side of pages indicate the marks awarded to each question or part question. Functional Elements will be assessed in this paper. You should have a ruler, compasses and protractor. The formula sheet is overleaf. Centre Number

71

Candidate Number

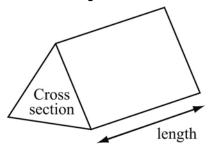


For Examiner's use only			
Question Number	Marks		
1			
2			
3 4			
4			
5 6 7			
6			
7			
8			
9			
10			
11			
12			
13			
14			
15			
Total			

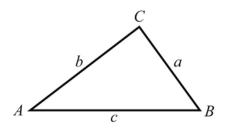
Marks

Higher Tier Formulae Sheet

Volume of prism = area of cross section × length



In any triangle ABC



Sine Rule: $\frac{a}{\sin A} = \frac{b}{\sin B} = \frac{c}{\sin C}$

Cosine Rule:
$$a^2 = b^2 + c^2 - 2bc \cos A$$

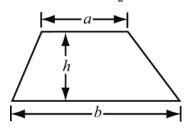
Area of triangle = $\frac{1}{2}ab\sin C$

Quadratic Equation

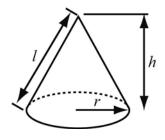
The solutions of $ax^2 + bx + c = 0$ where $a \neq 0$, are given by

$$x = \frac{-b \pm \sqrt{b^2 - 4ac}}{2a}$$

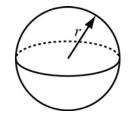
Area of trapezium = $\frac{1}{2}(a+b)h$



Volume of cone = $\frac{1}{3}\pi r^2 h$ **Curved surface area of cone** = πrl



Volume of sphere = $\frac{4}{3}\pi r^3$ Surface area of sphere = $4\pi r^2$



Answer all questions

 Laura has a box of sweets which contain nut sweets and toffee sweets. The ratio of nut sweets to toffee sweets is 3:4 There are 12 nut sweets in the box.

How many toffee sweets are there?

Answer _____ [2]

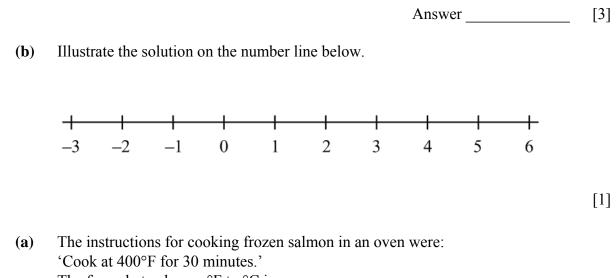
2 The probability that Barry uses his mobile phone is shown below.

Reason	Photographs	Texting	Phone Calls	Other
Probability	$\frac{1}{4}$	$\frac{2}{5}$		$\frac{3}{10}$

What is the probability that Barry uses his mobile phone for phone calls?

Answer _____ [2]

3 (a) Solve $-6 \le 4n < 20$ for integer values of *n*



The formula to change °F to °C is:

4

$$C = (F - 32) \times \frac{5}{9}$$

Change 400°F to °C, giving your answer to an appropriate degree of accuracy.

Answer _____ °C [3]

(b) Rearrange T - 14 = 10 - R to make R the subject.

Answer R = _____ [2]

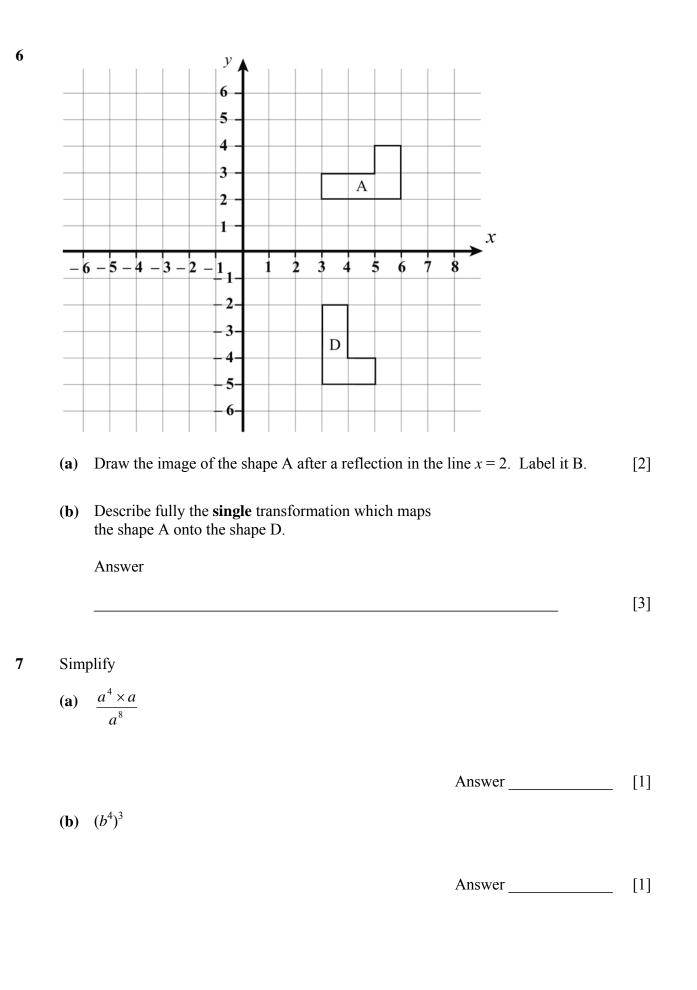
5 (a) The table below shows the results of Survey 1 taken in a class of Year 12 pupils.

	Boys	Girls
Left-handed	2	1
Right-handed	13	12

A pupil is chosen at random from the class.

What is the probability that the pupil is left-handed?

Answer	[2]
Survey 2 was taken from a group of 1000 people.	
Which of the two surveys is likely to be the more accurate?	
Answer Survey	[1]
Give a reason for your answer.	
	[1]



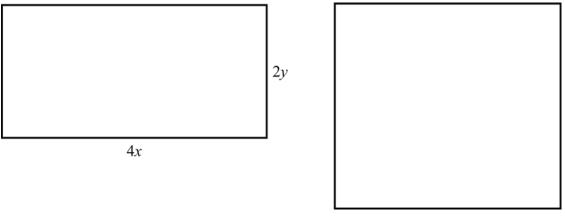
- 8 Given that $45 \times 132 = 5940$ work out:
 - (a) 4.5 ×132000

Answer _____ [1]

(b) $\frac{594000}{13.2}$

Answer _____ [1]

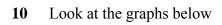
9 The perimeters of the rectangle and square below are equal.

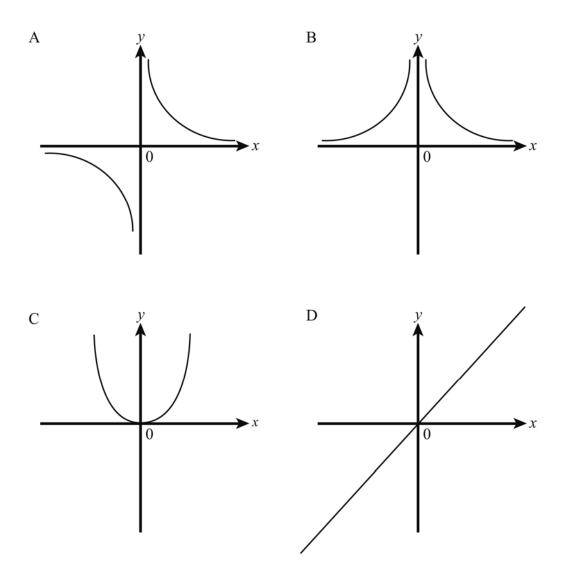


4y

Find an expression for *y* in terms of *x*.

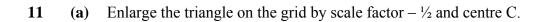
Answer y = [4]

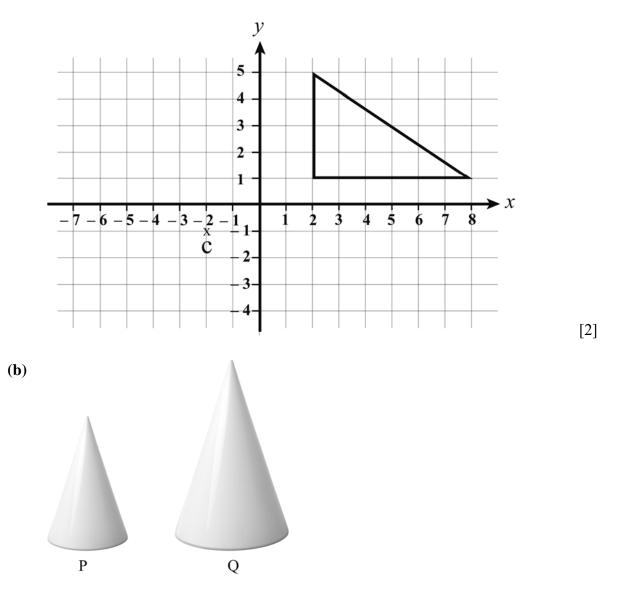




Match each of these statements to one of the graphs.

STATEMENT 1 'y varies as the square of x '	Answer 1: Graph	[1]
STATEMENT 2 'y varies as the reciprocal of x '	Answer 2: Graph	[1]





Two cones are similar. The radius of Q is twice the radius of P. The volume of P is 60 cm^3 .

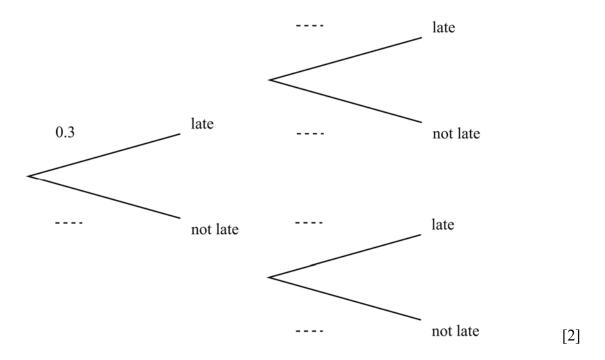
What is the volume of Q?

Answer _____ cm³ [2]

12 Catherine travels to work by train on two days.

The probability that the train is late on any day is 0.3

(a) Complete the tree diagram to show the probabilities of the possible outcomes for the two days.



(b) What is the probability that the train will be late on at least one of the two days?

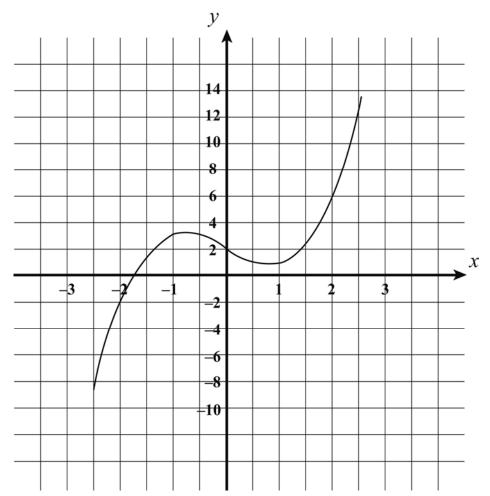
Answer_____ [3]

13 (a) Express the recurring decimal 0.27272727... as a fraction.Write your answer in its simplest form.

(b) Evaluate $64^{\frac{2}{3}}$ [2] Answer_____ [2]

14 Write $(5 - \sqrt{3})^2$ in the form $a + b\sqrt{3}$

Answer_____ [2]



15 Part of the graph of $y = x^3 - 2x + 2$ is shown below

Draw an appropriate straight line on the graph above and use it to solve the equation $x^3 - 4x - 1 = 0$

THIS IS THE END OF THE QUESTION PAPER

BLANK PAGE



General Certificate of Secondary Education 2012

Mathematics



Unit T6 Paper 2 (With calculator) Higher Tier

[CODE]

SPECIMEN EXAMINATION PAPER

TIME

1 hour 15 minutes

INSTRUCTIONS TO CANDIDATES

Write your Centre Number and Candidate Number in the spaces provided at the top of this page.

Write your answers in the spaces provided in the question paper. Answer **all eleven** questions.

Any working should be clearly shown in the spaces provided since marks may be awarded for partially correct solutions.

You **may** use a calculator for this paper.

INFORMATION FOR CANDIDATES

The total mark for this paper is 50.

Figures in brackets printed down the right-hand side of pages indicate the marks awarded to each question or part question.

Functional Elements will be assessed in this paper.

Quality of written communication will be assessed in questions 9 and 10.

You should have a calculator, ruler, compasses and protractor.

The formula sheet is overleaf.

Centre Number

71

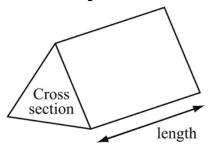
Candidate Number



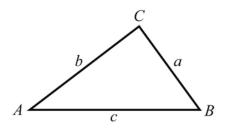
For Examiner's use only		
Question Number	Marks	
1		
2		
3		
4		
5		
6		
7		
8		
9		
10		
11		
Total Marks		

Higher Tier Formulae Sheet

Volume of prism = area of cross section × length



In any triangle ABC



Sine Rule: $\frac{a}{\sin A} = \frac{b}{\sin B} = \frac{c}{\sin C}$

Cosine Rule:
$$a^2 = b^2 + c^2 - 2bc \cos A$$

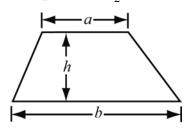
Area of triangle = $\frac{1}{2}ab \sin C$

Quadratic Equation

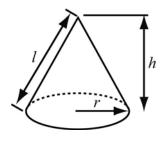
The solutions of $ax^2 + bx + c = 0$ where $a \neq 0$, are given by

$$x = \frac{-b \pm \sqrt{b^2 - 4ac}}{2a}$$


Area of trapezium $=\frac{1}{2}(a+b)h$



Volume of cone = $\frac{1}{3}\pi r^2 h$ **Curved surface area of cone** = πrl



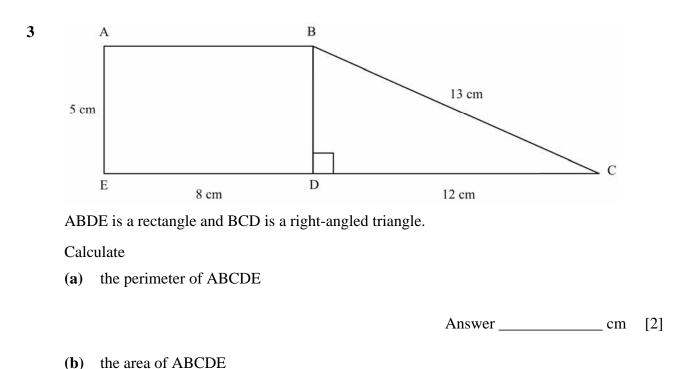
Volume of sphere $= \frac{4}{3}\pi r^3$ Surface area of sphere $= 4\pi r^2$



		Answer all questions		
1	250	grams of a breakfast cereal contains 105 grams of suga	r.	
	Wha	t percentage of this cereal is sugar?		
			Answer %	[2]
			Allswei /0	[2]
2	(a)	Expand		
		5 (2 <i>y</i> – 3)		
			Answer	[1]
	(b)	Factorise		[-]
	(~)	$x^2 + 3x$		
			Answer	[1]
	(c)	Emma downloads n CDs, each taking 5 minutes. She then downloads 8 DVDs, each taking n minutes		

Find the total time she takes. Give your answer in its simplest form.

Answer _____ [2]



```
Answer \_ cm<sup>2</sup> [3]
```

4 Philip is in charge of the local youth football team. He has a budget of £300 available to spend on transport and football tops. The transport costs £84 Each football top costs £27.80

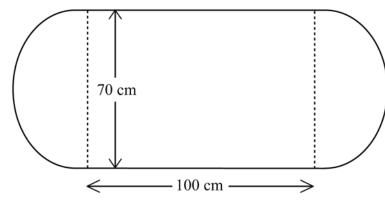
He buys *n* sports tops.

(a) Form an inequality in *n*

Answer _____ [2]

(b) Solve your inequality to find the greatest number of football tops he can buy.

Answer ______ football tops [3]



(Diagram not drawn accurately)

The running track shown is formed by two opposite sides of a rectangle and a semicircle at each end. The rectangle measures 100m by 70m

Calculate

5

(a) the perimeter of the running track.

Answer _____ m [3]

(b) the total area enclosed by the running track.

Answer _____ m² [3]

6 The line AB below is 6 cm long.

Shade the locus of all points that are: less than or equal to 4 cm from A **and** closer to B than A

A _____ B

[3]

- 7 The area of the earth covered by sea is approximately $362\ 000\ 000\ \text{km}^2$
 - (a) Write 362 000 000 in standard form.

Answer _____ [1]

The surface area of the Earth can be found using the formula A = $4\pi r^2$ Where r = radius of the Earth = 6.28×10^3 km

(b) Calculate the surface area of the Earth.

Give your answer in standard form in terms of π , to 3 significant figures.

Answer $__km^2$ [3]

(c) Calculate the percentage of the Earth's surface which is covered by sea.

Give your answer correct to 3 significant figures.

Answer _____ [2]

8 A formula to find the variable *G* is G = aH - bA formula to find the variable *a* is a = v(H + 1)

Find a formula to find v in terms of a, b and G

9 The table below shows information about the shoe sizes of 25 pupils in a class.

Shoe size	Number of pupils
7	6
8	7
9	12

(a) Two pupils are chosen at random.

What is the probability that they both have the same shoe size?

Answer _____ [3]

(b) Your quality of written communication will be assessed in this question.

Exactly 3 of these 25 pupils wear glasses. Conor says: If you choose one of the 25 pupils at random, the probability that this pupil will have either a shoe size of 7 or wears glasses is $\frac{6}{26} + \frac{3}{26} = \frac{9}{26}$ Is Conor correct?

Answer _____

Explain your answer

10 Rosalyn wants to test the following hypothesis:

"The local leisure centre is mainly used by women aged 30–39."

Rosalyn uses the following data capture form to collect her data.

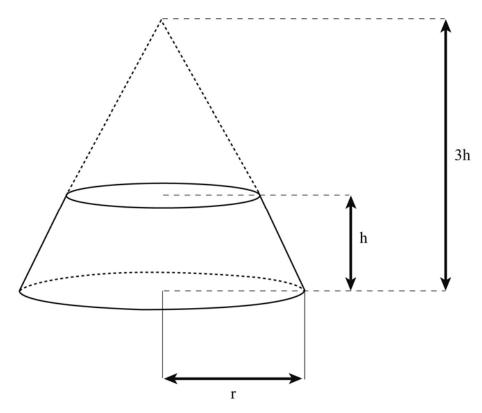
Do you use the local	leisure centre	?	Yes	No 🗌		
How old are you?	15–25	25–35	35-45			
How often do you use the leisure centre?						
What do you use th	e leisure centr	e for?				
Swimming	Yoga	Step C	lass	Aerobics		

Discuss whether Rosalyn's data capture form is appropriate or not and suggest your own changes.

Your quality of written communication will be assessed in this question.



11 Work out an expression for the volume of the frustrum of the cone shown below. Give your answer in terms of π , r and h.



Answer _____ [4]

THIS IS THE END OF THE QUESTION PAPER

BLANK PAGE

MARK SCHEMES DIVIDER PAPER FRONT

MARK SCHEMES DIVIDER PAPER BACK



General Certificate of Secondary Education

Mathematics

GENERAL MARKING INSTRUCTIONS

GCSE MATHEMATICS

Introduction

The mark scheme normally provides the most popular solution to each question. Other solutions given by candidates are evaluated and credit given as appropriate; these alternative methods are not usually illustrated in the published mark scheme.

The marks awarded for each question are shown in the right hand column and they are prefixed by the letters **M**, **A** and **MA** as appropriate. The key to the mark scheme is given below:

- M indicates marks for correct method.
- A indicates marks for accurate working, whether in calculation, readings from tables, graphs or answers.
- MA indicates marks for combined method and accurate working.

The solution to a question gains marks for correct method and marks for an accurate working based on this method. Where the method is not correct no marks can be given.

A later part of a question may require a candidate to use an answer obtained from an earlier part of the same question. A candidate who gets the wrong answer to the earlier part and goes on to the later part is naturally unaware that the wrong data is being used and is actually undertaking the solution of a parallel problem from the point at which the error occurred. If such a candidate continues to apply correct method, then the candidate's individual working must be **followed through** from the error. If no further errors are made, then the candidate is penalised only for the initial error. Solutions containing two or more working or transcription errors are treated in the same way. This process is usually referred to as "follow-through marking" and allows a candidate to gain credit for that part of a solution which follows a working or transcription error.

It should be noted that where an error trivialises a question, or changes the nature of the skills being tested, then as a general rule, it would be the case that not more than half the marks for that question or part of that question would be awarded; in some cases the error may be such that no marks would be awarded.

Positive marking:

It is our intention to reward candidates for any demonstration of relevant knowledge, skills or understanding. For this reason we adopt a policy of **following through** their answers, that is, having penalised a candidate for an error, we mark the succeeding parts of the question using the candidate's value or answers and award marks accordingly.

Some common examples of this occur in the following cases:

- (a) a numerical error in one entry in a table of values might lead to several answers being incorrect, but these might not be essentially separate errors;
- (b) readings taken from candidates' inaccurate graphs may not agree with the answers expected but might be consistent with the graphs drawn.

When the candidate misreads a question in such a way as to make the question easier only a proportion of the marks will be available (based on the professional judgement of the examiner).



General Certificate of Secondary Education 2011

Mathematics

Unit T1 Foundation Tier

[CODE]

SPECIMEN

MARK SCHEME

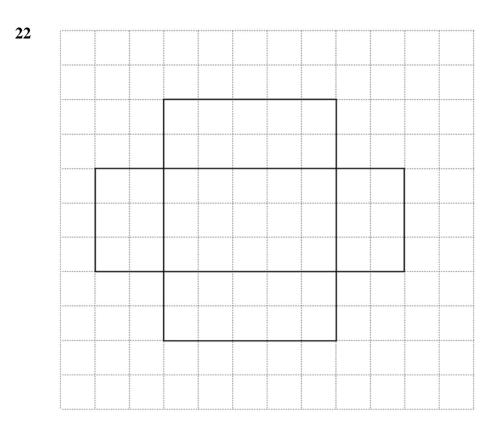
1	(a)	0.8	A1	
	(b)	35%	A1	
	(c)	48,000,000	A1	
	(d)	(i) 5730	A1	
		(ii) 5700	A1	5
2	(a)	26, 31 Add on 5 each time	A1,A1 A1	
	(b)	3.2	A1	4
3	Any 48 × 24 × 12 × 8 × 9	< 2 < 4	A1, A1	2
4	(a)	Frequencies: 3, 7, 9, 5, 4	A1	
	(b)	Scales, bars (Allow A1 for 4 correct)	A1, A2	
	(c)	White	A1	
	(d)	3/34	A1	6
5	(a)	(i) Correct shading	A1	
		(ii) Chord	A1	
	(b)	(i) Correct shading	A1	
		(ii) Radius	A1	4

6	(a)	2007	A1	
	(b)	Line graph or bar chart	A1	
		Shows improvement between each year Correct response	A2 (QWC) A1	4
7	(a)	(i) 25, 35	A1	
		(ii) 9, 27	A1	
	(b)	(i) $\frac{157}{7} = 22.4$	M1, A1	
		(ii) 25	M1, A1	6
8	(a)	75 × 20/100 £15.00	MA1 A1	
	(b)	£60.00	MA1	3
9	2 <i>p</i> +	- 3 <i>r</i>	A1, A1	2
10	(a)	$6 \times 67 = 402$ 500 - 402 = 98 £0.98	MA1, A1	
	(b)	5kg of potatoes cost £3.10 2kg of onions cost £4.10 - £3.10 = £1.00 1 kg of onions cost £0.50 Total = $\pounds 0.62 + \pounds 0.50 = \pounds 1.12$	MA1 MA1 MA1 MA1	6
11	= 53	$\times 3.2 \times 2.6$ 3.248 $248m^3$	MA1 A1 Units A1	3

12	(a)	1.2	A1	
	(b)	21.952	A1	
	(c)	6.59	A1	
	(d)	75	M1, A1	
	(e)	27.96	M1, A1	7
13	(a)	-1°	A1	
	(b)	London and Paris	A1, A1	
	(c)	9°C	A1	4
14	(a)	20	A1	
	(b)	79%	A1	
	(c)	51%	A1	3
15	(a)	$20 \times 16.5 = 330$	M1, A1	
	(b)	$\frac{8\times10}{2} = 40$	M1, A1	
	(c)	2(20 + 16.5) = 73	M1, A1	6
16	(a)	$\frac{6}{8} = \frac{3}{4}$	M1, A1	
	(b)	25%	A1	3
17	<u>16</u>	<u>12</u>	A1, A1	2

28'16

18	(a)	$54^{\circ} \pm 2^{\circ}$	A1	
	(b)	$\frac{1}{4}$	A1	
	(c)	$\frac{72}{360} \times 300 = 60$	M1, A1	4
19	(a)	3x + 3	M1, A1	
	(b)	2y = 16 $y = 8$	M1, A1	4
20	(a)	Points plotted correctly	A1, A1, A1	
	(b)	Parallelogram	A1	4
21	(a)	$x = 102^{\circ}$	A1	
	(b)	<i>y</i> = 143°	A1	2



M1, A2 3

4

23 $1/5 \text{ of } \pounds 900 = \pounds 180$ $1/4 \text{ of } \pounds 900 = \pounds 225$ $\pounds 180 + \pounds 225 = \pounds 405$ $\pounds 900 - \pounds 405 = \pounds 495$

MA1 MA1 MA1 MA1 (QWC)

						[1		1		
	N										
								N	A		
		12	20°								
		Å									
		2.5	5 km						1		
						<u> </u>					
						° C					
A											
A	=	4.35	km								
						- - - - 					
(a) Correct position (of C									MA2	
(b) Distance approxim	mately 7.	.2 cm	1							MA2	
Actual distance a	pproxima	ately	3.6 k	m						A1	
Angles 30°, 75°, 60°, 4	5°, 30°, 1	120°								MA2	
Sectors, labels										A2	
,											
	(b) Distance approxin Actual distance a	 a) Correct position of C (b) Distance approximately 7 Actual distance approxim 	 a) Correct position of C b) Distance approximately 7.2 cm Actual distance approximately 	B 120° 2.5 km A 8.7 cm = 4.35 km in the second sec	 a) Correct position of C (b) Distance approximately 7.2 cm Actual distance approximately 3.6 km 	 a) Correct position of C b) Distance approximately 7.2 cm Actual distance approximately 3.6 km 	 a) Correct position of C b) Distance approximately 7.2 cm Actual distance approximately 3.6 km 	 a) Correct position of C (b) Distance approximately 7.2 cm Actual distance approximately 3.6 km 	 a) Correct position of C b) Distance approximately 7.2 cm Actual distance approximately 3.6 km 	 a Correct position of C b Distance approximately 7.2 cm Actual distance approximately 3.6 km 	(a) Correct position of C (b) Distance approximately 7.2 cm Actual distance approximately 3.6 km



General Certificate of Secondary Education 2011

Mathematics

Unit T2 Foundation Tier

[CODE]

SPECIMEN

1	5kg of potatoes cost £3.10 2kg of onions cost £4.10 - £3.10 = £1.00 1 kg of onions cost £0.50 Total = £0.62 + £0.50 = £1.12	MA1 MA1 MA1 MA1	4
2	(a) $2p + 3r$	A1, A1	
	(b) $-4y + 6$	A1, A1	4
3	(a) 21.952	A1	
	(b) 6.59	A1	
	(c) 9.22 (Allow 9.2, 9.2235, 9.224)	A2	4
4	(a) 20	A1	
	(b) 79%	A1	
	(c) 51%	A1	3
5	$1/5 \text{ of } \pounds 900 = \pounds 180$ $1/4 \text{ of } \pounds 900 = \pounds 225$ $\pounds 180 + \pounds 225 = \pounds 405$ $\pounds 900 - \pounds 405 = \pounds 495$	MA1 MA1 MA1 MA1 (QWC)	4

Image: Normal systemNormal systemNormal systemNormal systemImage: Normal system 2.5 km 1.0 m 2.5 km 1.0 m Image: Normal system 3.7 cm 4.35 km 4.35 km 1.1 m Line measured from A to C = 8.7 cm 4.35 km $A.1$ $4.35 \text{ km} \pm 0.5 \text{ km}$ $A.1$ $A.1$ (Allow FT from first part) $A.1$ Angles $30^\circ, 75^\circ, 60^\circ, 45^\circ, 30^\circ, 120^\circ$ M1Sector, labels $A.2, A.1$ (a) $x = 60$ $A.1$ (b) $6y = 15$ $y = 2.5$ $A.1$ $1, -4$ $A.1, A.1$ $1, -4$ $A.1, A.1$ (a) $48 + (4 \times 3)$ $= 4$ cm $MA.1$ $MA.1$ $1, -4$ $A.1, A.1$ (b) $4 \times 6 \times 2$ $8 \times 3 \times 2$ $48 \times 1 \times 1$ $24 \times 2 \times 1$ or any other suitable combination $A.1$			ът						
Line from B at correct bearing $120 \pm 2^{\circ}$ A $= 4.35$ km $= 1.35$ km $= 1.$			N	\				 N,	
Line from B at correct bearing $120 \pm 2^{\circ}$ A $= 4.35$ km $= 1.35$ km $= 4.35$ km $= 1.35$ km $= 4.35$ km $= 1.35$ km $= 1.$									
Line from B at correct bearing $120 \pm 2^{\circ}$ C shown on line, 5cm from B Line measured from A to C = 8.7cm 4.35km ± 0.5 km (Allow FT from first part) Angles 30° , 75° , 60° , 45° , 30° , 120° M1 Sector, labels (a) $x = 60$ (b) $6y = 15$ y = 2.5 (a) $48 \div (4 \times 3)$ cm (b) $4 \times 6 \times 2$ $8 \times 3 \times 2$ $48 \times 1 \times 1$ (c) $4 \times 6 \times 2$ $8 \times 3 \times 2$ $48 \times 1 \times 1$			В	1	20°			 	
Line from B at correct bearing $120 \pm 2^{\circ}$ C shown on line, 5cm from B Line measured from A to C = 8.7cm 4.35km ± 0.5 km (Allow FT from first part) Angles 30° , 75° , 60° , 45° , 30° , 120° M1 Sector, labels (a) $x = 60$ (b) $6y = 15$ y = 2.5 (a) $48 \div (4 \times 3)$ cm (b) $4 \times 6 \times 2$ $8 \times 3 \times 2$ $48 \times 1 \times 1$ (c) $4 \times 6 \times 2$ $8 \times 3 \times 2$ $48 \times 1 \times 1$				Å					
A= 4.35 kmLine from B at correct bearing $120 \pm 2^{\circ}$ A1C shown on line, 5cm from BM1, A1Line measured from A to C = 8.7cmA14.35 kmA1(Allow FT from first part)A1Angles 30°, 75°, 60°, 45°, 30°, 120°M1Sector, labelsA2, A1(a) $x = 60$ A1(b) $6y = 15$ A1 $y = 2.5$ M1I, -4A1, A1(a) $48 \pm (4 \times 3)$ MA1 $x = 4$ MA1(b) $4 \times 6 \times 2$ M1 $8 \times 3 \times 2$ M2 $48 \times 1 \times 1$ M1				2.	5 km				
A= 4.35 kmLine from B at correct bearing $120 \pm 2^\circ$ A1C shown on line, 5cm from BM1, A1Line measured from A to C = 8.7cmA14.35 kmA1(Allow FT from first part)A1Angles 30°, 75°, 60°, 45°, 30°, 120°M1Sector, labelsA2, A1(a) $x = 60$ A1(b) $6y = 15$ A1 $y = 2.5$ M1I, -4A1, A1(a) $48 \pm (4 \times 3)$ MA1 $x = 4$ M1(b) $4 \times 6 \times 2$ M1(b) $4 \times 6 \times 2$ M1 $8 \times 3 \times 2$ M2 $48 \times 1 \times 1$ M2							×		
A= 4.35 kmLine from B at correct bearing $120 \pm 2^\circ$ A1C shown on line, 5cm from BM1, A1Line measured from A to C = 8.7cmA14.35 kmA1(Allow FT from first part)A1Angles 30°, 75°, 60°, 45°, 30°, 120°M1Sector, labelsA2, A1(a) $x = 60$ A1(b) $6y = 15$ A1 $y = 2.5$ M1I, -4A1, A1(a) $48 \pm (4 \times 3)$ MA1 $x = 4$ M1(b) $4 \times 6 \times 2$ M1(b) $4 \times 6 \times 2$ M1 $8 \times 3 \times 2$ M2 $48 \times 1 \times 1$ M2							C	 	
A= 4.35 kmLine from B at correct bearing $120 \pm 2^\circ$ A1C shown on line, 5cm from BM1, A1Line measured from A to C = 8.7cmA14.35 kmA1(Allow FT from first part)A1Angles 30°, 75°, 60°, 45°, 30°, 120°M1Sector, labelsA2, A1(a) $x = 60$ A1(b) $6y = 15$ A1 $y = 2.5$ M1I, -4A1, A1(a) $48 \pm (4 \times 3)$ MA1 $x = 4$ M1(b) $4 \times 6 \times 2$ M1(b) $4 \times 6 \times 2$ M1 $8 \times 3 \times 2$ M2 $48 \times 1 \times 1$ M2				870	m			 	
C shown on line, 5cm from B Line measured from A to C = 8.7cm 4.35km \pm 0.5 km (Allow FT from first part) Angles 30°, 75°, 60°, 45°, 30°, 120° M1 Sector, labels (a) $x = 60$ (b) $6y = 15$ y = 2.5 M1 (c) $48 \pm (4 \times 3)$ = 4 cm (c) $48 \pm (4 \times 3)$ = 4 MA1 (c) $48 \pm (4 \times 3)$ = 4 MA1 MA1 MA1 MA1 MA1 MA1 MA1 MA1	A							 	
C shown on line, 5cm from B Line measured from A to C = 8.7cm 4.35km \pm 0.5 km (Allow FT from first part) Angles 30°, 75°, 60°, 45°, 30°, 120° M1 Sector, labels (a) $x = 60$ (b) $6y = 15$ y = 2.5 M1 (c) $48 \pm (4 \times 3)$ = 4 cm (c) $48 \pm (4 \times 3)$ = 4 MA1 (c) MA1 MA1 MA1 MA1 MA1 MA1 MA1 MA1									
C shown on line, 5cm from B Line measured from A to C = 8.7cm 4.35km \pm 0.5 km (Allow FT from first part) Angles 30°, 75°, 60°, 45°, 30°, 120° M1 Sector, labels (a) $x = 60$ (b) $6y = 15$ y = 2.5 M1 (c) $48 \pm (4 \times 3)$ = 4 cm (c) $48 \pm (4 \times 3)$ = 4 MA1 (c) $48 \pm (4 \times 3)$ = 4 MA1 (c) $48 \pm (4 \times 3)$ = 4 MA1 (c) $48 \pm (4 \times 3)$ = 4 MA1 MA1 MA1 MA1 MA1 MA1 MA1 MA1									
C shown on line, 5cm from B Line measured from A to C = 8.7cm 4.35km \pm 0.5 km (Allow FT from first part) Angles 30°, 75°, 60°, 45°, 30°, 120° M1 Sector, labels (a) $x = 60$ (b) $6y = 15$ y = 2.5 (c) $y = 2.5$ (c) $y = 2.5$ (c) $y = 15$ y = 2.5 (c) $y = 15$ y = 10 (c) $y = 10$ y = 10 (c) $y = 10$ y = 10 (c) $y = 10$ (c) $y = $								 	
C shown on line, 5cm from B Line measured from A to C = 8.7cm 4.35km \pm 0.5 km (Allow FT from first part) Angles 30°, 75°, 60°, 45°, 30°, 120° M1 Sector, labels (a) $x = 60$ (b) $6y = 15$ y = 2.5 M1 (c) $48 \pm (4 \times 3)$ = 4 cm (c) $48 \pm (4 \times 3)$ = 4 MA1 (c) $48 \pm (4 \times 3)$ = 4 MA1 MA1 MA1 MA1 MA1 MA1 MA1 MA1								 	
Line measured from A to C = 8.7cm A1 4.35km ± 0.5 km A1 (Allow FT from first part) A1 Angles 30°, 75°, 60°, 45°, 30°, 120° M1 Sector, labels A2, A1 (a) $x = 60$ A1 (b) $6y = 15$ A1 y = 2.5 MA1 1, -4 A1, A1 (a) $48 \div (4 \times 3)$ MA1 = 4 MA1 cm Units A1 (b) $4 \times 6 \times 2$ $8 \times 3 \times 2$ $48 \times 1 \times 1$					120 ± 2	0			
4.35km \pm 0.5 km A1 (Allow FT from first part) M1 Angles 30°, 75°, 60°, 45°, 30°, 120° M1 Sector, labels A2, A1 (a) $x = 60$ A1 (b) $6y = 15$ A1 $y = 2.5$ M1 I, -4 A1, A1 (a) $48 \div (4 \times 3)$ MA1 $x = 60$ M1 (a) $48 \div (4 \times 3)$ MA1 $x = 4$ MA1 (b) $4 \times 6 \times 2$ MA1 $x = 4$ MA1 (cm Units A1 (b) $4 \times 6 \times 2$ $8 \times 3 \times 2$ $48 \times 1 \times 1$ M2					3.7cm				
Angles $30^\circ, 75^\circ, 60^\circ, 45^\circ, 30^\circ, 120^\circ$ M1 Sector, labels A2, A1 (a) $x = 60$ A1 (b) $6y = 15$ A1 $y = 2.5$ A1 1, -4 A1, A1 (a) $48 \div (4 \times 3)$ MA1 $= 4$ MA1 (cm Units A1 (b) $4 \times 6 \times 2$ $8 \times 3 \times 2$ $48 \times 1 \times 1$ MA1	4.35km	$n \pm 0.5 \text{ km}$							
Sector, labels A2, A1 (a) $x = 60$ A1 (b) $6y = 15$ A1 1, -4 A1, A1 (a) $48 \div (4 \times 3)$ MA1 = 4 MA1 cm MA1 Units A1 (b) $4 \times 6 \times 2$ $8 \times 3 \times 2$ $48 \times 1 \times 1$	(Allow	FT from first	: part)						
Sector, labels A2, A1 (a) $x = 60$ A1 (b) $6y = 15$ A1 $y = 2.5$ MA1 $1, -4$ A1, A1 (a) $48 \div (4 \times 3)$ MA1 $= 4$ MA1 cm Units A1 (b) $4 \times 6 \times 2$ $8 \times 3 \times 2$ $48 \times 1 \times 1$ A1									
(a) $x = 60$ A1 (b) $6y = 15$ A1 y = 2.5 MA1 1, -4 A1, A1 (a) $48 \div (4 \times 3)$ MA1 = 4 MA1 cm Units A1 (b) $4 \times 6 \times 2$ $8 \times 3 \times 2$ $48 \times 1 \times 1$	Angles	30°, 75°, 60°	, 45°,	30°,	120°				M1
(b) $6y = 15$ y = 2.5 1, -4 (a) $48 \div (4 \times 3)$ = 4 cm (b) $4 \times 6 \times 2$ $8 \times 3 \times 2$ $48 \times 1 \times 1$ A1, A1 MA1 MA1 Units A1	Sector,	labels							A2, A1
(b) $6y = 15$ y = 2.5 1, -4 (a) $48 \div (4 \times 3)$ = 4 cm (b) $4 \times 6 \times 2$ $8 \times 3 \times 2$ $48 \times 1 \times 1$ A1, A1 MA1 MA1 Units A1									
(b) $6y = 15$ y = 2.5 1, -4 (a) $48 \div (4 \times 3)$ = 4 cm (b) $4 \times 6 \times 2$ $8 \times 3 \times 2$ $48 \times 1 \times 1$ A1, A1 MA1 MA1 Units A1	(a) x	= 60							A1
y = 2.5 MA1 1, -4 A1, A1 (a) $48 \div (4 \times 3)$ MA1 = 4 MA1 cm Units A1 (b) $4 \times 6 \times 2$ $8 \times 3 \times 2$ $48 \times 1 \times 1$	(u) <i>n</i>	00							
y = 2.5 MA1 1, -4 A1, A1 (a) $48 \div (4 \times 3)$ MA1 = 4 MA1 cm Units A1 (b) $4 \times 6 \times 2$ $8 \times 3 \times 2$ $48 \times 1 \times 1$	(b) 6	y = 15							A1
(a) $48 \div (4 \times 3)$ = 4 cm (b) $4 \times 6 \times 2$ $8 \times 3 \times 2$ $48 \times 1 \times 1$ MA1 MA1 Units A1									MA1
(a) $48 \div (4 \times 3)$ = 4 cm (b) $4 \times 6 \times 2$ $8 \times 3 \times 2$ $48 \times 1 \times 1$ MA1 MA1 Units A1									
(a) $48 \div (4 \times 3)$ = 4 cm (b) $4 \times 6 \times 2$ $8 \times 3 \times 2$ $48 \times 1 \times 1$ MA1 MA1 Units A1	1, -4								A1, A1
$= 4$ Cm MA1 Units A1 (b) $4 \times 6 \times 2$ $8 \times 3 \times 2$ $48 \times 1 \times 1$,								
$= 4$ Cm MA1 Units A1 (b) $4 \times 6 \times 2$ $8 \times 3 \times 2$ $48 \times 1 \times 1$									
cm Units A1 (b) $4 \times 6 \times 2$ $8 \times 3 \times 2$ $48 \times 1 \times 1$									
(b) $4 \times 6 \times 2$ $8 \times 3 \times 2$ $48 \times 1 \times 1$									
$8 \times 3 \times 2$ $48 \times 1 \times 1$									
$48 \times 1 \times 1$									
	~								

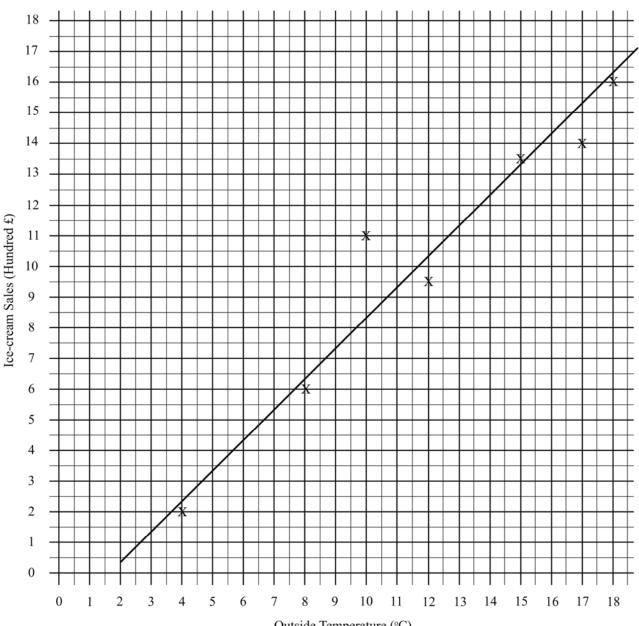
11	(a)	3.68125 3.7	A1 A1	
	(b)	$\pounds790 \times 0.15 = \pounds118.50$ 790 - 118.50 = $\pounds671.50$	M1, A1 A1	
	(c)	$\frac{3}{5} \times 7 = \frac{21}{5} = 4\frac{1}{5}$ 5 cartons	M1, A1 A1	8
12	35 <i>x</i>	+ 50y	A1, A1	2
13		rect graph ow A1 for 1 point, A2 for 2 points)	A3	3
14	4x +	3x + 97 + 79 = 360 - 176 = 360 = 184 46	MA1 MA1 MA1 A1	4
15	(a)	$\frac{1}{2} \times 8.5 \times 6.4 = 27.2$	M1, A1	
	(b)	$360^{\circ} \div 5 = 72^{\circ}$	M1, A1	4
16	$\pi imes$	$1.5^2 = 7.0685$	M1, A1	2
17	(a)	(i) A2 all bars drawn to the correct height (A1 if only 1 incorrect) A1 for appropriate scales on both axes.	A3	
		(ii) 16 – 20	A1	
	(b)	Suitable answer, e.g. Sample is made up of young people/teenagers. Sample does not represent all age groups. The pupils in her school may not come from her town. Correct response	A1 (QWC) A1	6

18	(a)	$72 = 2 \times 2 \times 2 \times 3 \times 3$	M1, A1	
	(b)	$108 = 2 \times 2 \times 3 \times 3 \times 3$ LCM = 2 × 2 × 2 × 3 × 3 × 3 = 216	A1 MA1	
	(c)	$HCF = 2 \times 2 \times 3 \times 3 = 36$	M1, A1	6
19	Year	$f 1 = \pounds 1771.40$ $f 2 = \pounds 1845.80$ $f 3 = \pounds 1923.32$	MA1 MA1 MA1	3
20	(a)	8 - 12x + 3x + 12 -9x + 20	MA1 MA1	
	(b)	x^3-6x	A1, A1	
	(c)	7x + 18 = 2x - 12 5x = -30 x = -6	MA1 MA1 MA1	7
21	(a)	$\frac{360}{18} = 20$ sides	M1, A1	
	(b)	$80^{2} + x^{2} = 100^{2}$ x = 60 cm Area of end = $80 \times 60/2$ $= 2400 \text{ cm}^{2}$ Vol = $2400 \times 120 = 288,000$	M1, A1 MA1 MA1 MA1 MA1	8
22	(a)	Midpoint values 1.5, 4.5, 7.5, 10.5, 13.5, 17.5 fx values 3, 22.5, 82.5, 126, 202.5, 87.5 Sum of fx values = 524 524/ 50 = 10.48	A1 MA1 MA1 MA1	
	(h)	9 < h < 12	A1	5

(b) $9 \le h \le 12$ A1 5

(a)	See overlay 7 correct points (Allow A1 for 5 correct points)	MA2	
(b)	Positive correlation	A1	
(c)	Line of best fit	A1	
(d)	To predict how many ice-creams would be sold at different temperatures	A1	5

23



Total Marks 100

Outside Temperature (°C)



General Certificate of Secondary Education 2011

Mathematics

Unit T3 Higher Tier

[CODE]

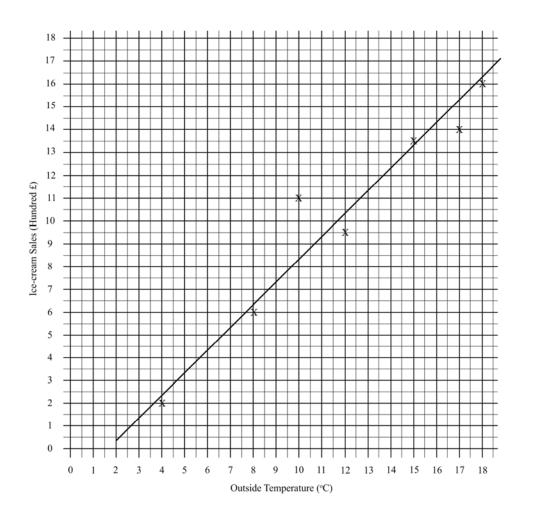
SPECIMEN

1	(a) 3.68125 3.7	A1 A1	
	(b) $\pounds 790 \times 0.15 = \pounds 118.50$ 790 - 118.50 = $\pounds 671.50$	A1 A1	
	(c) $\frac{3}{5} \times 7 = \frac{21}{5} = 4\frac{1}{5}$ 5 cartons	M1, A1 A1	7
2	35x + 50y	A1, A1	2
3	Correct graph (A1 for 1 point correct, A2 for 2 points)	A3	3
4	x + 3x + 97 + 79 = 360 4x + 176 = 360 4x = 184 x = 46	MA1 MA1 MA1 A1	4
5	(a) $\frac{1}{2} \times 8.5 \times 6.4 = 27.2$	M1, A1	
	(b) $360 \div 5 = 72$	M1, A1	4
6	Minimum = 3.205 m Maximum = 3.215 m	A1 A1	2
7	(a) $\frac{45}{360} \times \pi \times 18$ 7.07 7.07 + 18 = 25.07	MA1 A1 MA1	
	(b) $\frac{45}{360} \times \pi \times 9^2$ 31.8 cm ²	A1	5

8		$\begin{array}{c} 2\\ 3 \end{array}$	2 2	3 6 4 6	6 7 4	8 5	9				
	corre	3 2 means 32 ect stems ect ordered le								A1 A1 A1	3
9	(a)	All bars dra Appropriate					l if only	1 incor	rrect)	A2 A1	
	(b)	16-20								A1	4
10	(a)	$72 = 2 \times 2$	$\times 2 \times 3$	× 3						M1, A1	
	(b)	$108 = 2 \times 2$ LCM = 2 ×			$\times 3 = 2$	216				M1, A1	
	(c)	$HCF = 2 \times$	$2 \times 3 \times$	3 = 36	Ĵ					M1, A1	6
11	Year	$1 = \pounds 1771.4 2 = \pounds 1845.8 3 = \pounds 1923.3 $	30							MA1 MA1 MA1	3
12	(a)	8 - 12x + 3 $-9x + 20$	3x + 12							MA1 MA1	
	(b)	x^3-6x								A1, A1	
	(c)	7x + 18 = 2 5x = -30 x = -6	2x - 12							MA1 MA1 MA1	7

13	(a)	$\frac{360}{18} = 20$ sides	M1, A1	
	(b)	$80^2 + x^2 = 100^2$ x = 60 cm	MA1 M1, A1	
		Area of end = $80 \times 60/2$ = 2400 cm ²	MA1 MA1	
		$Vol = 2400 \times 120 = 288,000 cm^3$	MA1	8
14	(a)	Midpoint values 1.5, 4.5, 7.5, 10.5, 13.5, 17.5 fx values 3, 22.5, 82.5, 126, 202.5, 87.5 Sum of fx values = 524 524/50 = 10.48	A1 MA1 MA1 MA1	
	(b)	student $9 \le h < 12$	A1	5

- 15 (a)See overlay 7 correct points
(allow A1 for 5 correct points)MA2
 - (b) The graph shows positive correlation
 - (c) Line of best fit



A1 5

A2 (QWC)

16	(a)	$\frac{12500 - 7600 = 4900}{\frac{4900}{12500}} \times 100 = 39.2\%$	MA1 A1	
	(b)	3×0.6 1.8×0.6 1.08×0.6 0.648×0.6 0.3888 4 times	M1 A1	
	(c)	65% = 117	MA1	
		Original price = $\frac{117}{65} \times 100 = \pounds 180$	M1, A1	7

17 (a) (i)
$$(x+4)(x-3)$$
 MA2

 (ii) $x = -4, x = 3$ (A1 both correct)
 A1

 (b) $3(x+3) - 4(2x-1) = 3$
 M1, A1

 $3x + 9 - 8x + 4 = 3$
 MA1

 $-5x + 13 = 3$
 MA1

 $-5x = -10$
 MA1

 $x = 2$
 (QWC) (4)

 (c) $6y - 15x = 54$ or $4y - 10x = 36$
 M1, A1

 $-5x = -10$
 M1, A1

 $x = 2$
 (QWC) (4)

 (c) $6y - 15x = 54$ or $4y - 10x = 36$
 M1, A1

 $-19x = 76$
 $19y = -19$
 M1, A1

 $2y + 20 = 18$
 $-3 + 2x = -11$
 MA1

 $y = -1$
 MA1
 MA1

 $2y + 20 = 18$
 $-3 + 2x = -11$
 MA1

 $y = -1$
 X = -4
 MA1

 (QWC) (5)
 12

 18
 (a) Tan $37^\circ = \frac{AB}{85}$
 MA1

 $AB = 85 \times \tan 37^\circ$
 MA1

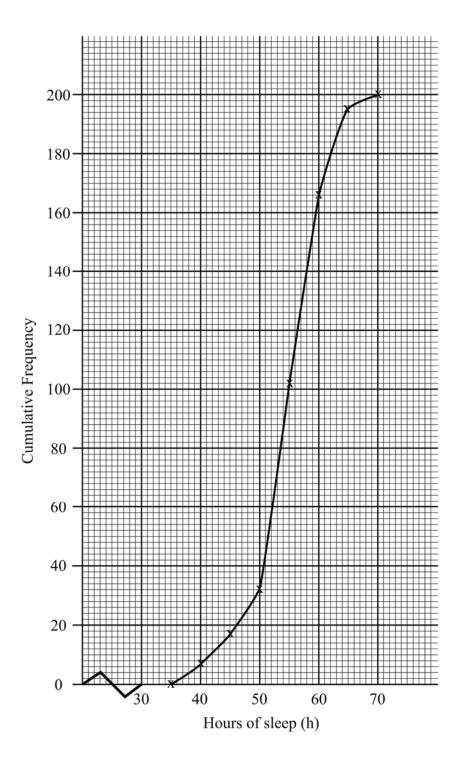
 $AB = 64(052..)$
 MA1

 (b) $QT = 2.0666.....
 MA1
 MA1

 $QT = 2.07$
 A1
 MA1$

(a) 19

	Hours of sleep (h)	h≤35	h≤40	≤45	h≤50	h≤55	h≤60	h≤65	h≤70	
	Frequency	0	7	17	33	102	166	195	200	
(b)	Cumulative frequency values in table complete All eight points plotted correctly 5, 6 or 7 points plotted correctly Points joined with a smooth curve (i) 55 hours								MA1 A2 A1 A1	
		2 = 6 ho	urs						MA2	
								r	Fotal Marks	100





General Certificate of Secondary Education 2011

Mathematics

Unit T4 Higher Tier

[CODE]

SPECIMEN

3 Tan
$$37^{\circ} = \frac{AB}{8.5}$$

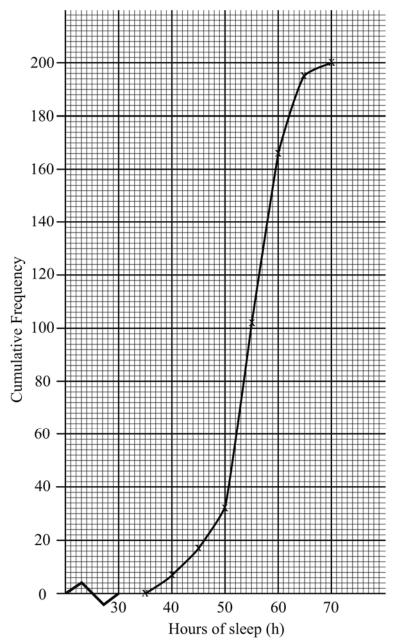
AB = 8.5 × Tan 37°
AB = 6.4(052...) MA1
MA1 2

4	<i>LM</i> 2.5		
	$\frac{1}{MP} = \frac{1}{6}$	MA1	
	Ratio is 5:12	A1	
	LM = 5/17 of 10.2 = 3 cm	A1	
	MP = 12/17 of 10.2 = 7.2 cm	A1	4

5	$\angle BCD = x \Rightarrow obtuse angle BOD = 2x$	MA1	
	$\angle BAD = y \Rightarrow reflex angle BOD = 2y$	MA1	
	$2x + 2y = 360^{\circ} \Longrightarrow x + y = 180^{\circ}$	MA1	3

(a)	Hours of sleep (h)	h≤35	h≤40	h≤45	h≤50	h≤55	h≤60	h≤65	h≤70
	Frequency	0	7	17	33	102	166	195	200
	Cumulative frequency values in table complete All eight points plotted correctly 5, 6 or 7 points correctly plotted Points joined with a smooth curve								
(b)	(i) 55 hour	rs							A1
	(ii) $58 - 52 = 6$ hours								MA2

(c) On average they both get same amount of sleep but the amount of sleep is A1 8 more variable for people aged over 55.



6

7	(a) River B. Their median is bigger then median for River A.	A1	
	(b) River A. Their interquartile range is bigger.	A1	2
8	(a) $512 \times \frac{1}{9} = 56\frac{8}{9}$	MA1, A1	
	(b) 1	MA2,	
	(b) $\frac{1}{\frac{27}{1 \times 2}} = \frac{1}{54}$	A1	
	(c) $\frac{1}{216^{2/3}} = \frac{1}{6^2} = \frac{1}{36}$	MA1, A1	7
9	(a) $6x^2 - 4xy + 3xy - 2y^2$ $6x^2 - xy - 2y^2$	MA2 A1	
		MA1	
	(b) $\frac{(x+3)(x-3)}{(2x-1)(x+3)}$	MA1	
	$\frac{x-3}{2x-1}$	A1	6
10	Gradient = $-1/4$	A1	
	$y = -\frac{1}{4}x - 1$	MA1	
	4y = -x - 4 $x + 4y + 4 = 0 \implies a = 1, b = 4, c = 4$	A1	3
11	(a) $3x(2x-5) + 2x(x+1) = 35$ $6x^2 - 15x + 2x^2 + 2x = 35$	MA1	
	$8x^2 - 13x - 35 = 0$	MA1	
	(b) $x = \frac{13 \pm \sqrt{169 + 1120}}{16} = \frac{13 \pm \sqrt{1289}}{16}$	N <i>I</i> A 1	
	$x = \frac{16}{16} \qquad 16$ $x = \frac{13 \pm 35.902646}{16}$	MA1	
		A 1	
	$x = \frac{48.902646}{16}$	A1	E
	$x = 3.0564 \approx 3.06$	A1	5

12 (a)
$$BC^2 = 70^2 + 90^2 - 2 \times 70 \times 90 \times \cos 60^\circ$$
 MA1
 $BC^2 = 6700$ BC = 81.85...m A1
(b) $\frac{1}{2} \times 90 \times 70 \times \sin 60^\circ$ MA1
 $= 2727.98...m^2$ Units A1 5
13 (a) $AG = \sqrt{4.3^2 + 6.7^2 + 8.5^2}$ M1
 $AG = \sqrt{135.63}$ AG
 $AG = 11.646...m$ A1
(b) Angle identified
 $\sin \angle AGE = \frac{4.3}{11.646...} = 0.3692...$ MA1
 $\angle AGE = 21.6678 \approx 21.7^\circ$ A1 5
14 A. $x^2 = 10$ B. $x^2 = 3$ MA1
C because solution is $x = 3$ A1 2
15 (a) $2a (6x^2 + 7xy - 3y^2)$ MA1
 $2a (2x + 3y)(3x - y)$ MA1
 $q = -7$ P = q^2 A1 4
 $q = -7$ P = q^2 A1 4
 $q = -7$ MA1
 $2x^2 + 2x - 4x + 8 = 5x^2 - 5x - 10$ MA1
 $0 = x^2 - 3x - 18$ MA1
 $0 = (x - 3)(x + 2)$ A1 7

17

(a)
$$\frac{\sin T}{50} = \frac{\sin 23^{\circ}}{20}$$
 MA1
 $\sin T = 0.9768...$
 $T = 77.64$
 $77.64 - 27 = 50.64$
 051° A1

(b)
$$\angle S = 79.36^{\circ}$$

 $\frac{PT}{\sin 79.36^{\circ}} = \frac{20}{\sin 23^{\circ}}$ MA1

$$PT = \frac{20 \times \sin 79.36^{\circ}}{\sin 23^{\circ}}$$

$$PT = 50.3... km$$
 A1 4

(b)
$$\frac{12}{20} \times 24$$
 MA1
= 14.4 \approx 14 cars A1

(c)
$$\frac{11}{37} \times 10 = \frac{110}{37} = 2.97$$
 MA1
Median = 72.97 mph A1 7

(b)
$$\frac{422}{800} \times 50$$
 MA1
= 26.375 \approx 26 boys A1

(c)
$$\frac{88}{378} \times 24$$
 MA1
= 5.587 \approx 6 year 8 girls A1

(d) Year 8 boys =
$$\frac{110}{422} \times 26 = 6.7777 \approx 7$$

Year 12 girls = $\frac{55}{378} \times 24 = 3.492 \approx 3$
So the editor is incorrect. MA2 7

Total Marks 100



General Certificate of Secondary Education 2012

Mathematics

Unit T5 Paper 1 Foundation Tier

[CODE]

SPECIMEN

1	(a)	(i)	5390	A1	
		(ii)	5400	A1	
	(b)	(i)	100 × 7 700	MA1 A1	
		(ii)	800 ÷ 4 200	MA1 A1	
		(iii)	9.5	A1	7
2	Corre	ect ref	flection	A2	2
3	30÷ 7	4 = 7.	.5	MA1 A1	2
4	Corre	ect lin	ies	A2	2
5	(a)	32		MA1	
	(b)	15		MA1	2
6	2 × 1 22 + 37	1 + 3 15	× 5	MA1 A1	2
7	(a)	$\frac{2}{11}$		A1	
	(b)	$\frac{6}{11}$		A1	
	(c)	1 –	$\frac{5}{11}$	MA1	
		$\frac{6}{11}$		A1	4

6

 A square has four sides, all of equal length It has four angles, all of size 90° It has four lines of symmetry It has order of rotation four Diagonals are equal in length Diagonals meet at right angles

Or other correct response.

6 marks for 4 correct responses making correct use of mathematical terms, correct spelling.
5 marks for 4 correct responses with limited use of mathematical terms.
4 marks for 3 correct responses with very good use of mathematical terms.
3 marks for 3 correct responses with limited use of mathematical terms.
2 marks for 2 correct responses.
1 mark for 1 correct response. (QWC) (6)

9	(a)	3 : 4 = 12 : 16 16	M1 A1	
	(b)	28 - 2 = 26	MA1	
		$\frac{10}{26}$ or $\frac{5}{13}$	MA1	4
10	(a)	0.85	MA1	
	(b)	$\frac{2+1}{2+1+13+12}$	MA1	
		$\frac{3}{28}$	A1	
	(c)	Survey (a), uses a bigger sample	A1 A2 (QWC)	6

11	(a)	$\frac{1}{4}$ or 0.25	MA1	
	(b)	-3	A1	
	(c)	e.g. $6 - 3 = 3$	A2	
	(d)	7, -7	A1	
	(e)	0.5757 (must show dots to gain mark)	A1	6
12	(a)	Correct size Correct position	A1 A1	
	(b)	7 left 3 down	A1 A1	
	(c)	Rotation, 90° clockwise, centre (1.0)	A1, A1, A1	7

Total Marks 50



General Certificate of Secondary Education 2012

Mathematics

Unit T5 Paper 2 Foundation Tier

[CODE]

SPECIMEN

1	(a)	65	A1	
	(b)	Correct arrow	A1	
	(c)	32.7	A1	3
2	24 ×	x 5.6 = 134.4	MA1, A1	2
3	(a)	18 × 3 + 25 79	MA1 A1	
	(b)	165 - 25 = 140 $140 \div 20$ 7	MA1 M1 A1	
	(c)	25	A1	6
4	(a)	8	A1	
	(b)	5	A1	
	(c)	4	A1	3
5	(a)	All points correct (award [1] for at least 5 points correct) line drawn	A2 A1	
	(b)	7 – 7.5	A1	
	(c)	90	A1	5

6	(a)	No. 1 litre ≈ 1.75 pints. Therefore 2 litres $\approx 3 \frac{1}{2}$ pints. She would need $\frac{1}{2}$ pint. Or other appropriate response.	d another A1 M1	
	(b)	1 kg ≈ 2.2 lbs 8.8 or 9	A1 A1	
	(c)	5 miles = 8 km (or equivalent) 32	A1 A1	
	(d)	1 hour 55 mins	MA2	8
7	(a)	В	A1	
	(b)	C	A1	
	(c)	G	A1	3
8	(a)	Ben	A1	
	(b)	$\frac{4}{8}$ × 400	MA1	
		8 200	A1	3
9	(a)	14.50 ÷ 1.12 12.95	M1 A1	
	(b)	$\frac{6}{100} \times 3500$	MA1	
		210×3 630	MA1 A1	
	(c)	$\frac{1}{2}(85+112)29$	MA1	
		2856.5	A1 (accuracy) A1	8

10	(a)	46	A1	
	(b)	$\frac{5 \times 12}{2} = 30 5 \times 8 = 40 30 + 40 = 70$	M1, A1 MA1	4
11	(a)	a^7	MA1	
	(b)	$\frac{1}{b^3}$ or b^{-3}	MA1	2
12		$< 3n \leq 9$	MA1	
		$< n \leq 3$	MA1	
	-1,	0, 1, 2, 3	MA1	3
				50

Total Marks 50



General Certificate of Secondary Education 2012

Mathematics

Unit T6 Paper 1 Higher Tier

[CODE]

SPECIMEN

1
$$3:4=12:16$$

2 $\frac{1}{4}+\frac{2}{5}+\frac{3}{10}=\frac{5}{20}+\frac{8}{20}+\frac{6}{20}=\frac{19}{20}$
 $\frac{1}{20}$
3 $1\frac{1}{2} \le n < 20$
 $n=-1, 0, 1, 2, 3, 4$
 $+\frac{1}{-3}-\frac{1}{2}-\frac{1}{2}$
 $(400-32) \times \frac{5}{9}$
 204.44
 204
(a) $(400-32) \times \frac{5}{9}$
 204.44
 204
(b) $R=10-T+14$
 $R=24-T$
(c) $R=10-T+14$
 $R=10-T+14$

6	(a) Correc Correc	ct size ct position	A1 A1	
	(b) Rotati	on, 90° clockwise, centre (1.0)	A1, A1, A1	5
7	(a) a^{-3} or a^{-3}	$\frac{1}{a^3}$	MA1	
	(b) b^{12}		MA1	2
8	(a) 59400		A1	
	(b) 45000		A1	2
9	8x + 4y = 10 $12y = 8x$	6 <i>y</i>	MA1, MA1 MA1	
	$y = \frac{2x}{3}$		A1	4
10	C A		A1 A1	2
11	(a) Correc Correc	ct size ct position	A1 A1	
	(b) 1 : 8 480		A1 A1	4
12		obabilities correct st 3 probabilities correct A1)	A2	
		$\begin{array}{l} 0.3) + (0.3 \times 0.7) + (0.7 \times 0.3) \\ 0.21 + 0.21 \end{array}$	MA1 MA1 MA1	5

13	(a) Let	x = 0.272727272727 100x = 27.272727	MA1	
	So	99x = 27 $x = \frac{27}{99}$ or $\frac{3}{11}$	A1	
	(b) $(\sqrt[3]{64})$	$)^{2} = 4^{2} = 16$	MA1, A1	4
14	$25 - 10\sqrt{3}$	$+3 = 28 - 10\sqrt{3}$	MA1, MA1	2
15	y = 2x + 3 = 3 3 solutions (2 solution)		MA1 MA2	3
			Total Marks	50



General Certificate of Secondary Education 2012

Mathematics

Unit T6 Paper 2 Higher Tier

[CODE]

SPECIMEN

1	$\frac{105}{250} \times 100$	MA1	
	42	A1	2
2	(a) $10y - 15$	A1	
	(b) $x(x+3)$	A1	
	(c) $5n + 8n$ 13n	MA1 MA1	4
3	(a) $8 + 13 + 12 + 8 + 5$ 46	MA1 A1	
	(b) $\frac{5 \times 12}{2} = 30$	M1, A1	
	$5 \times 8 = 40$ 30 + 40 = 70	MA1	5
4	(a) $84 + 27.8n \le 300$	M1, A1	
	(b) $27.8n \le 216$ $n \le 7.76$ 7 football tops	A1 A1 MA1	5
5	(a) $70 \times \pi = 219.9$ 219.9 + 200 = 419.9	M1, A1 MA1	
	(b) $35^2 \times \pi = 3848.45$ 3848.45 + 7000 = 10848.45	MA1 MA1 A1	6
6	Circle centre A radius 4 cm Bisector of AB Correct region shaded		3

7 (a)
$$3.62 \times 10^8$$
 MA1

(b)
$$A = 4 \times \pi \times (6.28 \times 10^3)^2$$

 $A = 1.58 \pi \times 10^8 \text{ km}^2$
M1, A1
A1

(c)
$$\frac{3.62 \times 10^8 \times 100}{1.58\pi \times 10^8} = 72.9\%$$
 M1, A1 6

8
$$H = \frac{G+b}{a}$$
 MA1

$$a = vH + v$$

$$a = \frac{v(G+b)}{c} + v$$
MA1

$$a^{2} = v(G+b) + av$$

$$a^{2} = v(G+b+a)$$

$$v = \frac{a^{2}}{a^{2}}$$

$$a = \frac{a}{G+b+a}$$
 MA1 4

9 (a)
$$(\frac{6}{25} \times \frac{5}{24}) + (\frac{7}{25} \times \frac{6}{24}) + (\frac{12}{25} \times \frac{11}{24})$$
 MA1

$$\frac{5}{100} + \frac{7}{100} + \frac{22}{100}$$
MA1
$$\frac{34}{100} = 0.34$$

(b) No, because having shoe size 7 and wearing glasses are not mutually exclusive, so the addition of probabilities does not apply.

2 marks for concise explanation with explicit reference to mutually exclusive events

1 mark for reasonable explanation without reference to mutually exclusive events

A2 (QWC) 5

- **10** Rosalyn's data capture form has the following issues:
 - She does not ask whether the patrons are male or female.
 - She should have included a closed question asking if they are male or female.
 - The options she gives for age do not include the age bracket previously mentioned in the hypothesis.
 - The options she gives for age are not discrete, they include an overlap of age at 25 and 35, and she stops at 45.
 - She should have included discrete options for age i.e. under 20, 20 29, 30 39, 40 49, 50 59, over 60.
 - She gives a limited number of options for why the patrons use the leisure centre. She should have asked as an open question to allow a wide range of responses.
 - The question on why patrons use the leisure centre is not essential in relation to the hypothesis.
 - She could also have included a closed question for how often the patron's use the leisure centre to help collate the data better.

6 marks	4 or more satisfactory reasons expressed using concise mathematical terms	
5 marks	4 reasons expressed in good mathematical language	
4 marks	3 issues expressed well	
3 marks	2 issues expressed well	
2 marks	1 reason expressed well	
1 mark	1 reason expressed in poor mathematical language	(QWC) (6)

$$x = \frac{2}{3}r$$
A1

$$\frac{1}{3}\pi r^2(3h) - \frac{1}{3}\pi(\frac{2}{3}r)^2(2h)$$
 MA1

- <u>19 m² h</u> 27 A1 4
 - Total Marks 50

6













